# Washington Apple Pi



Volume 3

October 1981

Number 9

### <u>Highlights</u>

TWO PASCAL GRAPHICS UNITS

APPLE TO EPSON MX-8Ø

GRAPHICS DUMP

HIT PARADE

### In This Issue

	Page
MEMBERSHIP INFORMATION, EVENT QUEUE, EDITORIAL, CLASSIFIEDS	4
SIG-NEWS, MINUTES	5
SIGAMES NEWS	6
PRESIDENT'S CORNER DAVID MORGANSTEIN	8
SOFT VIEWS: RECENT RELEASES DAVID MORGANSTEIN	8
APPLESOFT COMPILERS WHAT'S THE BIG DEAL? DAVID MORGANSTEIN	10
TWO PASCAL GRAPHICS UNITS ED KNEPLEY	14
APPLE TO EPSON MX-80 GRAPHICS DUMP (WITH OR WITHOUT THE GRAFTRAX	
PROM SET) ANDREW E SCHECK and TERRY E PHILLIPS	20
QUESTIONS, QUESTIONS, QUESTIONS MARK L CROSBY	
HIT PARADE	
HIRES BINARY MOSAICS (WITHOUT GRAPHICS PRINTER). HOWARD MITCHELL	
NAMELIST INPUT IN APPLESOFT CHARLES K MESZTENYI	
ADVERTISING RATES	
WRITE PROTECT SWITCH KEVIN DUFFY	
PREVENTING ACCIDENTAL RESET	
WRITING BUSINESS LETTERS WITH PASCAL HERB KLONSNER	
SOFT CTRL SYSTEMS + ROMPLUS: A REVIEW BOB SCHMIDT	
FLAG	
LETTERS TO THE EDITOR	43
DOS 3.3.1 IS COMING DAVID MORGANSTEIN	_
INSIDE APPLE PI ORDER FORM	47
THOUSE ATTEMPTE ONDER FORM	71

# ComputerLand®

We know small computers.





ComputerLand/Tysons Corner 8411 Old Courthouse Road at Rt. 123 893-0424

## Just when you thought it was SAFE to go into a computer store...

## — Another Apple peripheral that you cannot live without!


\*\*\* THE 64KC BOARD FROM LEGEND \*\*\*

64 KC © 1981

by

Cegend Industries Ctd.

An additional 64K of dynamic RAM for your Apple II using only one peripheral slot and less power than a single 16K RAM expansion board. This card plugs easily into any available peripheral slot inside the Apple. When plugged into slot 0 the card will be recognized as a 16K RAM card when used with Apple DOS 3.3. Bank #0 on the 64KC will be loaded with the language not contained in ROM on the Apple mother board when you



initially 'Boot-up' the DOS 3.3 System Master diskette making both languages available to the user. Banks 1 through 3 on the 64KC card still provide 48K of additional memory. Pascal and Microsoft CP/M will also recognize the 64KC as a RAM board when installed in slot 0.

The LEGEND 64KC board contains eight state-of-the-art 64K dynamic RAM integrated circuits. The LEGEND 64KC system comes complete with a 64KC card, a 16 sector Demo diskette and an instruction manual written in English—not computerese. The demo programs and sample routines are written by Michael McLaren, whose program Dos Plus was listed in the Home/Hobby 10 in Softtalk Magazine.

The most amazing part of this breakthrough product is the price-\$349!

Go to your local dealer and see a demonstration today!

Products from Legend Industries -

64KC Board . . . . \$349 64KC Manual . . . . \$8 McLaren LCG . . . . \$49.95 (lower case generator)

For dealer orders or if your local dealer does not carry these products - contact:



### **GREAT LAKES DIGITAL RESOURCES**

P.O. Box 32133 Detroit, MI 48232

Phone (313) 538-7963

VISA/Master Card Accepted on Individual Orders

Apple is a registered trademark of Apple Computer, Inc. 64KC is a trademark of Legend Industries, Ltd

### OFFICERS & STAFFIEDITORIAL

Vice President Treasurer Secretary Members-at-Large Immed.Past Pres. Editor Associate Editor Librarians:	-Dana Schwartz -Jesse Wagstaff e-John Moon -Nancy Philipp -Rich Wasserstrom -Bernard Urban -Bernard Urban -Genevie Urban	(202) (301) (301) ABBS (301) (703) (301) (at (301)	488-1980 725-6281 937-4215 S Sysop 924-2354 893-9147 229-3458 bove) 229-3458
Disk Mail Order Disk Pick-up	r-Sarah Lavilla	(301)	926 <b>-</b> 6355 924 <b>-</b> 3455
Group Purchases	-Dick Elkins	(301)	384-9297
Advertising	-Howard Lefkowitz	(301) (301) (301)	649-3373
Membership	-Howard Lefkowitz -Bob Peck	(301)	621-2719
Volunteer Coord	Boris Levine	(301)	229-5730
SIG Chairmen:			
ASMSIG	-Jim Rose	(301)	730-2230
EDSIG NEWSIG	-Chuck Philipp	(301)	924-2354
NEWSIG	-Paul Hoffman	(301)	831-7433
Pascal(PIG) SIGAMES	-Tom Woteki -Al Gass	35051	547-0984
SIG/DISABLED	-Curt Robbins	ARRS	371-3560 WAP428
SIG/DISABLED	8805 Barnsley Cou		MAI TEO
	Laurel, MD 20811	0	

Washington Apple Pi P. O. Box 34511 Bethesda, MD 20817 (301) 621-2719

ABBS (301) 983-9317

Apple user groups may reprint without prior permission any portion of the contents herein, provided proper author, title and publication credits are given.

Membership dues for Washington Apple Pi are \$18.00 per year, beginning in the month joined. If you would like to join, please call the club phone and leave your name and address, or write to the PO Box above. A membership application will be mailed to you.

Members who would like to sign onto the Washington Apple Pi ABBS system should call the club phone and leave your name (first and last), WAP number and phone number. You will be assigned a password and John Moon will take care of signing you on.

### EVENT QUEUE

Washington Apple Pi meets on the 4th Saturday of each month at 9:30 AM, at George Washington University, usually in Building C, on G Street at 23rd Street, NW. (To be sure of the exact location call the club phone or ABBS during the week of the meeting.) The September meeting is on the 26th and the October meeting on the 24th.

The Executive Board meets on the 2nd Wednesday evening of each month. All members are evening of each month. All members welcome to attend. Details will be on club phone and ABBS.

NOVAPPLE meets on the 2nd Saturday of month at 1:00 PM at Kings Park Library Burke Lake Road in Fairfax County; and on 4th Thursday of the month at 7:30 PM Computerland of Tysons Corner. the on

# We're back...and Rich has ably passed the editorial baton back to the Urbans. We thank you. Also to Charles Dow and the others who sorted, collated, stuck on mailing labels, passed out copies, crated boxes and all the other chores associated with getting out the Pi, many thanks

many thanks.

First, let me allay any doubts which may have arisen as a result of the change in dates of publication of the Pi. You have probably noticed that the July issue was dated July/August. This was done at the Board's recommendation for purely psychological reasons. Most people, it was reasoned, get their publications dated one month ahead of actual receipt and like it that way. Sooo..we now have our issues Soco..we now have our issues predated. However, you will be getting twelve issues this calendar year. We have established and shall continue to maintain our record of 12 issues per year. issues per year.

You may have also noticed that the Pi is attracting more and more ads. Some may object to this, but I for one do not. Printing costs are high one do not. Printing costs are high and membership dues are low - certainly not sufficient to cover costs and to provide extra funds for present and future services to all. Also, I believe that many of you find these ads informative, useful and helpful. However, I will attempt to maintain a proper balance of articles to ads (say 2/3 text to 1/3 ads).

Also, you will note that we have quite a few Pascal articles. To forestall any objections to this by a non-Pascalnik or two out there, I must observe that we seem to have prolific Pascal writers. If you want more of other kinds of articles, I will eagerly accept and publish these as they come in. A suggestion. What about a series of articles by-and-for non-programming APPLE owners. I suspect that there are quite a few who are generally satisfied with purchasing off-the-shelf software for whatever purpose(s) they purchased whatever purpose(s) they purchased their computer. Do we really use our computers to store our recipes?

### CLASSIFIEDS

FOR SALE: Centronics MP1 printer with card (prints very quickly up to 80 characters per line, but on a 4.5" strip of aluminum paper). Pascal Language Card with Pascal and Fortran software, Serial Interface Card, SSM AIO Interface Card. Best reasonable offers will be accepted. Demetrios offers will be accepted. Demetrios Matsakis, 270-0137 (eve.), 254-4219 (day).

FOR SALE: Dan Paymar for Rev. 6 or earlier, \$40; APPLE Comm Card modified for 300 and 1200 baud, \$150; Dithertizer II by Computer Station, \$225. Best offer. Sheel Raj, (202) 638-0862.

FOR SALE: Centronics 737 printer with APPLE Centronics parallel card and cable. Complete documentation. Excellent condition, 8 months old. \$700 or best offer: Wally Estes, (H) 273-5717, (W) 443-6149.

FOR SALE: Lazer Lower Case Plus, \$45; Tymec Parallel Card PPL-100, \$85. Jay Thal, 244-3649.

WANTED: 80-character per line adapter card. Demetrios Matsakis, 270-0137 (eve.), 254-4219 (day).

### SIG-NEWS

SIGAMES is the special interest group of computer hobbyists interested in using their APPLEs for entertainment.

This month's newsletter features two new regular SIGAMES columns: HIT PARADE and SIGAMES NEWS, both by John Alden. HIT PARADE is SIGAMES' new buyer's guide to games. Each month a new group of games will be featured. This month's feature is graphic adventure games.

SIGAMES NEWS will present the agenda for the current month's SIGAMES meeting, the next month's agenda, a synopsis of the prior month's meeting and a review of one or two new games.

PIG, the Pascal Interest Group, meets on the third Thursday of each month at 7:30PM at the Uniformed Services University of the Health Sciences, Bldg. A, Room A2054 (2nd floor), on the campus of the National Naval Medical Center at 4301 Jones Bridge Road, Bethesda, MD.

 $\tt EDSIG$  will meet immediately after the regular meeting of Washington Apple Pi.

NEWSIG will meet just after the regular Washington Apple Pi meeting. The meeting seems to best help the new members by answering their questions, and telling them what to do to get their system up and running. We also tell them something about WAP, how to order the disks, what's on the disks, etc.

The following members have agreed to answer questions over the phone when someone gets stuck and needs help between meetings:

Bob Chesley 560-0121 Paul Hoffman 831-7433 Sara Lavilla 926-6355 Boris Levine 229-5730 John H. Smith 439-4388 Steve Sondag 281-5392

#### A NEW INTEREST GROUP FOR CP/M

Dave Neumann is interested in forming a group, perhaps a SIG, for CP/M (those members with the Z80 Softcard). Anyone interested should listen for the announcement at the regular WAP meeting or call Dave, (301) 776-6133.

### MINUTES

#### EXECUTIVE BOARD MEETING

The Washington Apple Pi Board met at 7:30 PM on August 5, 1981 at the home of Bernie Urban. President David Morganstein conducted, with 14 persons in attendance.

It was announced that all WAP members present at Board meetings may make motions and vote unless regular Board members object. A decision to buy an APPLE for the ABBS will be delayed until receipt of a final report on our tax liability. The club now has liability insurance. Accounting will be improved by use of 3-part receipts. A committee will be appointed to decide store purchases and prices. A motion to accept an advertisement in the Newsletter from Hardcore magazine was defeated by a split vote. SIG/DISABLED and EDSIG were encouraged to write specific proposals for WAP to adopt a school for the handicapped.

The meeting was adjourned at 10:00 PM.

#### GENERAL MONTHLY MEETING

The monthly meeting of Washington Apple Pi was held at George Washington University on August 22, 1981, and was called to order at 9:30 AM by the Treasurer, Dana Schwartz, with approximately 160 persons in attendance.

Announcements were made: our booth at the Mid-Atlantic Computer Show is being chaired by Bernie Benson; a WAP seminar for beginners is being established; "Inside Apple Pi" is nearly ready; several group purchase items such as fans are available; SIGs are active, including the new Business SIG; there is a continuing need for volunteers; the November WAP meeting will be on the 3rd Saturday and a flea market is being considered for that meeting.

A general question and answer session followed. A variety of new microcomputers were discussed.

The meeting was adjourned to SIGs at 11:00 AM.

Jesse Wagstaff

e Wagstaff d

### SIGAMES NEWS by John Alden

Greetings. By popular demand, this column has survived another month. With any appreciable luck this column will be devoted to three tasks: To present information about upcoming SIGAMES events; to present a synopsis of the past month's meeting; and to review new and favorite games.

The next few months promise to be especially exciting at the SIGAMES meetings. (doesn't this sound familiar.) Each meeting will begin by surveying a selection of games. New games will be presented and demonstrated on an Apple in exciting color. Then special guests and speakers will present new and exciting aspects of games.

At this meeting Theron Fuller, President of MOVAPPLES, will introduce speakers on the subject of artificial intelligence. Theron has scheduled speakers who will discuss and demonstrate how artificial intelligence relates to designing games. (come early and bring or send your robot.)

At the last meeting of SIGAMES, Jim Eatherly presented awards to the winners of the SIGAMES game contest. Jim has an article in this issue detailing the results of the contest. Congratulations to each of the winners. Their games were outstanding.

Several games were explained by Jim Eatherly and demonstrated by willing volunteers. Jim Eatherly gave a simultaneous discussion about why each game was a good or not so good game. (there are no bad games! Riiiiight!!!)

Our sincere thanks to Jim for an excellent program.

Do you have a game you would like demonstrated or explained. Lets hear from you. This is your meeting and we want to help people make educated decisions when buying games.

Future reviews will include Orbitron, Both Barrels, Olympic Decathalon, Sneakers, Pool 1.5, Gorgon, Missile Defense, Space Eggs, Autobahn, Time Lord, Deathmaze 5000, Cranston Manor, The Prisoner, and Galactic Quest.

Recently released software includes: Oo-Topos, Sword of Zedek, Time Traveler, Softporn Adventure, Mad Venture, His Majesty's Ship 'Impetuous', Savage Island Part 2, Solden Voyage, 'Adventure in Time, Super Stellar Trek, Rings of Saturn, Sneakers, Epoch and Castle Wolfenstein. We will review some of these games in this issue.

'Castle Wolfenstein' is a spectacular full-color, high-res adventure game. It is in the same league as Ultima. Where Ultima is longer but finite, Castle Wolfenstein is shorter but variable. You start as a prisoner in a World War II German SS castle. Your cellmate gave you a pistol with ten bullets before he was taken away. You must find the German plans for Operation Reingold and escape from the castle. You move through the castle by using a joystick, the paddles, or the keyboard. I'm still a prisoner but I managed to sauggle out notes written on scraps of paper for this column. This game will be demonstrated at this month's SIGAMES meeting. A highly recommended purchase. From Muse for \$29.95.

'Super Stellar Trek' At last, a machine language version of 'A Stellar Trek'. This game is fast and lots of action. It is real-time in spectacular high-res color. A highly recommended purchase. From Rainbow Computing for \$39.95.

'Softporn Adventure' is billed as R-Rated. "It is not suggested for Minors or persons easily offended." It is a text adventure set in the year 2020 A.D. in the gambling city of "Lost Vagueness" where certain diversions are available. The objective is to locate three diversions. You have a sleazy bar with graffiti, a casino with a slot machine and blackjack tables, derelicts, a drug store, and a disco. A very frustrating game. For a select audience, A highly recommended purchase. From On-Line Systems for \$29.95.

'Oo-Topos' is another prisoner variation. It is a text adventure set on a distant planet (No! Not a daily one!). While on a return trip with badly needed serum, you were forced down on an alien planet. While being marched to prison, you saw the aliens stripping your ship and removing the cargo. All you have to do is escape the prison, avoid deadly traps, gather your cargo (which is strewn all over the plant), rebuild your ship AND nagivate back to Earth with the serum. Easy, right? A recommeded purchase. From Sentient Software for\$29.95.

'Pegasus II' is the best arcade game I have seen. JI is a variation of the arcade game 'Scrambler'. You can control your flight with paddles or joystick. As opposed to some arcade games, movement with the paddles is as easy as with a joystick. A highly recommended purchase. From On-Line Systems for \$29.95.

'Sneakers' is an arcade game from Sirius without Masir. While that used to indicate lower quality, that is not true here. Mark Turmell has done an outstanding job with this game. It is a variation of Space Eggs but far superior. On level 1 you have to go past the Sneakers, Cyclops, Saucers, Fangs, Meteors, H-Wings, Scranblers,

and Scrubs before you can go to level 2. Some will bomb you (and not all bombs go straight). Some will drop down and attack you. Others fly at weird angles. Very addictive. A highly recommended purchase. From Sirius Software for \$29.95

'Falcons' is billed by the authors as 'by far and away the most exciting and challenging game ever.' What they don't say is that it is extremely difficult. It is a variation of the Galaxian games. There are four different formations you must defeat before you reach the mother ship. While that may not seem a lot, it is incredibly hard. Each formation will move back and forth on the screen for a short time (like invaders) Then it gets rough. The individual Falcons start attacking you. They come from all direction (including below you) and fly various pattern like dive bombers. You can only go right and left on the screen. have a protective shield to use, But beware. The shield will last 4 seconds and you cannot use it again for 5 seconds. This game will be demonstrated at this meeting of SIGAMES. A very highly recommended purchase. Piccadilly Software for \$29.95.

'Epoch' is a space-battle game from Sirius by Larry It is done in high-res color graphics. You have to watch your fuel and time. Both can run out on you in mid-flight. You can go through the Time Portal to recapture time. Refueling is done by flying through your base. This one is a sleeper. A highly recommeded purchase. From Sirius for \$29.95.

### New!! A Finance Data Base System

... use double entry without being an accountant

- Balance Sheet
- Budgeting
- Save at Tax Time with Detailed Records
- Efficient Storage/Retrieval
- Human Engineered

Comprehensive manual in handsome 3-ring binder, (Requires DOS 3.3 and 48K)

### The ACCOUNTANT FINANCE DATA BASE SYSTEM

Send check for \$89.95 or VISA/MC (#. EXP. date) to: DECISION SUPPORT SOFTWARE 1438 Ironwood Drive McLean, VA 22101 (703)241-8316



#### THE INSPECTOR

These utilities enable the user to examine data both in the Apple's memory and on disks. Simple commands allow scanning through RAM and ROM memory as well as reading, displaying and changing data on disk.

Read and rewrite sections of Random Access files. Reconstruct a blown VTOC. Weed out unwanted control characters in CATALOG listings. UnDELETE deleted files or programs. Repair files that have erroneous data. All without being under program control, and more ....

You may transfer sectors between disks. This allows you to transfer DOS from one disk to another thereby saving a blown disk when all that's blown is DOS itself; or to restore a portion of a blown disk from its backup disk.

Its unique NIBBLE read routine provides a Hi-Res graphical representation of the data on any track allowing you to immediately ascertain whether your disk is 13 sector or 16 sector. Get an I/O error...is it because you have the wrong DOS up? is it because of a bad address field? or a bad data field? or because a track was erased? This will allow you to tell in an instant without blowing away any program in memory.

### APPLE DISK & MEMORY UTILITY

- Repairs Blown Disks
- Reads Nibbles
- Maps Disk Space
- Searches Disks
- Searches Memory
- Edits Disk Sectors
- Outputs Screen to Printer
- Displays Memory In HEX/ASCII

The INSPECTOR even lets you search through an entire disk or through on-board memory for the appearance of a string. Now you can easily add lower case to your programs (with LCA).

Do you want to add so-called illegal line numbers into your program? or have several of the same line numbers in a program (like the professional programmers do)? or input unavailable commands (like HIMEM to Integer Basic)? or put quotation marks into PRINT statements? Here's the easy way to do them all!

#### AND MORE

The INSPECTOR provides a USER exit that will interface your own subroutines with those of the INSPECTOR itself. For example, just put a screen dump routine (sample included in documentation) at HEX 0300 and press CTRL-Z. The contents of the screen page will print to your printer

#### ROM RESIDENT ROUTINES

The INSPECTOR utilities come on an easily installed EPROM. This makes them always available for instant use. No need to load a disk and run a program.

#### **FULLY DOCUMENTED**

Unlike other software of its kind, The INSPECTOR comes with an EASY to understand manual and reference card. Examples and graphics help even the uninitiated use the power of these utilities. And furthermore, we offer the kind of personal service which you have never experienced from a software vendor before.

See your LOCAL DEALER OR . . . . Mastercard or Visa users call TOLL FREE 1-800-835-2246. Kansas residents call 1-800-362-2421. Or send \$49.95. Illinois residents add \$3 sales tax.
SYSTEM REQUIREMENTS

All Apple II configurations that have access to Integer Basic (either in ROM or RAM) will support The INSPECTOR. Just place the chip in empty socket D8 either on the mother board or in an Integer firmware card. Apple II+ systems with RAM expansion boards or language systems will receive the INSPECTOR on disk to merge and load with INTBASIC.

And...if you have an Apple II+, without either RAM or ROM access to Integer Basic, you will still be able to use The INSPECTOR because we are making available 16k RAM expansion boards at a very affordable price. Not only will you be able to use The INSPECTOR, but you will also have access to Integer Basic and other languages. Our price for BOTH the INSPECTOR and our 16k RAM board is \$169.95, less than most RAM boards alone. Call our office for details.

Another Quality Product from Omega Software Products, Inc. 222 S. Riverside Plaza, Chicago, IL 60606 Phone (312) 648-1944

1981 Omega Software Products, Inc. Apple is a registered trademark of Apple Computer, Inc.

### PRESIDENT'S CORNER

### by David Morganstein

As we head into the fall, I expect our activities will pick up. Several major issues and projects still pending are: a meeting location; the show at the D. C. Armory; the "Inside Apple Pi" collection of articles; and our four Saturday tutorials on the APPLE. These projects can use all the help possible from interested parties. parties.

Regarding our meeting place: we have not yet obtained a reduction in the G.W. stated price of \$100/meeting. What we have seen is a reduction in service. We did not get air conditioning, frequently found the rest rooms locked and appear to have lost the use of the APPLEs for our younger members. A move to the NIH area is looking better and better to me...

Several announcements and expressions of gratitude...Vance and Jill Giboney have begun the work of generating new library disks, so please contact them with your contributions. Remember for every disk of software you give Vance and Jill, the library will give you a free selection of your choosing. They will not be able to expand our collection without your help. We will take any non-copywritten software. We will take any non-copywritten software, either of your own creation or published for public consumption.

Sarah Lavilla is doing well after her surgery and is again performing the mail-out of disks. Thanks again to you, Sarah, and welcome back!! Much appreciation continues to go out to Gordon Stubbs and Ben & Dottie Acton for their help in reproducing library disks. I know that Bill Bowie has other helpers in his monthly work...thanks to you all!!

At least two members recently discussed a general problem with me. Where does the 'somewhat knowledgeable but by no means expert' member go for help. They expressed concern that there was no good place for them to get help. Well I'm sure that we don't need an Intermediate SIG (or do we??). Perhaps the answer is a combination of asking questions at Saturday meetings, calling members who have volunteered their phone numbers and participating in one of the existing SIGs. What is your reaction to this problem? Are there many others who find that their needs are not being met by current WAP services? Please speak up.

My major question for this issue deals with growth. We have just gone over 850 members and there is no end in sight. The planning of the "Inside Apple Pi" collection has raised a question. The Board was thinking of a first printing of 2000 issues with the possibility of advertising in Nibble, Micro or Call-A.P.P.L.E. If such advertising brought the expected rush of orders, a second printing could be made. Well, a natural thought is to include membership

forms and order blanks. The result of this could be an overnite doubling in membership. That may sound good to many but it may also sound a little frightening. We would end up as a group with little in common with the 30 or so interested folks who got this all started.

Growth is not inherently all good, especially if we miss our basic function of helping owners in the Wash/Va/Md area learn how to use their APPLE. I don't have an answer. The growth sounds exciting but should not be rushed into. I want your thoughts on this one...it may be an unavoidable issue.

### SOFTVIEWS: RECENT RELEASES by David Morganstein

THE INSPECTOR (Omega Micro-ware.) From the people who market Locksmith, this utility package is a combination of some of the most useful utilities I have ever needed plus a few new ones to boot (no pun intended...) The novelty of the software is that you can obtain it in two versions, one of which is a D8 ROM for plugging into an APPLE II or putting on an Integer card. Before I describe the utilities, the bad news: the first release has a serious bug. If you have an APPLE II and language card, plugging the ROM into your motherboard will cause a crash when trying to enter Applesoft. Supposedly a quick fix is coming, but as of early September, I had not yet received a revised ROM. Now the good news. The utilities, running in an area of memory virtually untouched by most programs, are constantly available. They include: a Hex/ASCII memory dump, a Hex/ASCII memory search, a track/sector editor, a disk searcher (thats right, search your entire disk for a given string!!) and a nibble read routine. The other marvelous feature is that you can select a 13 or 16 sector format...no need to re-boot another DOS. A truly valuable package. package.

DRAGON FIRE (by Level 10). I recommend that you examine this one carefully at the store before buying it. Of course, that's good advice for anything, but in this case I think a hard look will lead you to pass it up. Although Level 10 has the Dakin5 name behind it, this weak adventure game is not very remarkable. For those who enjoyed Beneath Apple Manor, this is a poor second to that style. The visuals consist of a Lo-Res maze similar to that shown in the out-of-print red book that came with APPLEs three years ago. Rooms are marked by a different color. Once entered, a text display offers one of two uninteresting modes of combat. I just contd.

#### APPLE AND APPLE COMPATIBLE PRODUCTS

Model No	Description	Cat	Retail	Discount
A2S1048	Apple II PLUS, 48K RAM	CM	1530.00	1095.00
A2B0001	Prototyping Card	В	24.00	21.00
A2B0002	Parallel Card	В	180.00	154.00
EPS-00P	Epson Parallel Card	В	85.00	79.95
GRAPPLER	Graphics Parallel Intfc with software & cable	В	165.00	159.95
A2B0003	Communications Card	В	225.00	193.00
A2B0005	Serial Card	В	195.00	167.00
A2B0006	Pascal Language System	SB	495.00	419.00
A2B0007	Centronics Printer Card	В	225.00	193.00
A2B0009	Applesoft II ROM Card	В	200.00	169.00
A2B0010	Integer BASIC Card	В	200.00	169.00
A2B0015	IEEE-488	В	450.00	389.00
A2B0043	Language Card	В	195.00	175.00
A2M0024	Clock/Calendar	В	280.00	249.00
EPS-00C	Epson Printer Cable	0	25.00	22.50
A2M0044	Disk II w/Intfc/DOS 3.3	DB	645.00	530.00
A2M0003	Disk II Drive	D	525.00	450.00
CCC-Z1	12" Zenith B/W Monitor	T	150.00	142.50
A2M0029	Graphics Tablet	G	795.00	660.00
A2M0007	Hand Controls	0	29.95	26.00
A2M0009	Vinyl Carrying Case	0	30.00	27.00
A2M0019	Programmers Aid #1	0	50.00	46.00
A2M0027	Auto-Start ROM	0	65,00	59.00
A2G0001	Vinyl Diskette Pages	0	8.50	7.95
A2G0002	Software Binder	0	9.50	8.95
A2G0003	Apple II Extended Warranty	0	225.00	225.00
A2M0036	Silentype Printer	Р	395.00	345.00
EMX80	Epson MX80 Printer	Р	645.00	499.00

### Clinton COMPUTER

9020-C Woodyard Road, Clinton, Md.

### 868-0005

Route 5 South from Beltway. Right on Woodyard Road (Route 223).



**Authorized Dealer & Service Center** 



To order: Please send cashier's check, money order, or personal check (allow 2 wks to clear). VISA or Master card add 2%. Insurance, Shipping and Handling Charge add 1% (\$3.00 min). Maryland residents or items picked up at store add 5% Md sales tax. Equipment subject to price change and availability.

could not get into the program to discover if something interesting finally happens...

TAWALA'S LAST REDOUBT (Broderbund). A somewhat different fourth adventure in the Galactic Sage series. This tale is played out on the planet Farside and pits the evil Prince Tawala against the fair but determined Benthi. The object of the game is to plan for the pitched battle-to-come. Preparations are the objective of play: to send spies to explore the land; to send messengers to chieftains to enlist their help; to trade for weapons and men. The game is played with the aid of a Hi-Res map of Farside indicating the location of various cities which can be attacked or visited to make friends. One interesting aspect about the manual is a short discourse on programming techniques used by the author (accompanied by an apology that you could not discover these on your own since the disk is protected.) My last remark is a reminder that owners of APPLE II's with language cards can not use this program as it wipes out the needed Applesoft loaded on the card...yeah, protection systems, we love you!!!

TORPEDO FIRE (Strategic Simulations Inc.) I always approach a new SSI game with excitement and high expectations. Their forté is quality simulation. When this is combined with graphics and sufficient speed, great things happen for war gamers...thus it is with some letdown that I prepare this review. Many of my criticisms of Warp Factor apply to Torpedo as well. It seems a bit less exciting than what I would like. The screen is filled with the ocean (as WF was filled with space) and selectable magnifications of your ships. A novel trick is a view of the surface ships by the attack subs when the two forces close for contact. The entry of commands is reminiscent of Bismarck, a hallmark war game from SSI. I know that you can play various given know that you can play various given scenarios or create your own ships and subsequent battles. It is all excellently done. My thoughts are just that the game will not have wide appeal because it is somewhat slow and fairly complicated.

Maybe the real problem is my excitement about "The Shattered Alliance", the very latest from SSI. Having just bought a copy and booted up I can't wait to tell you about the fast action, colorful, magic laden battles you can play....but I'll have to save that for another issue...

### NOVEMBER WAP MEETING

Due to the Thanksgiving Holiday, the November meeting of Washington Apple Pi will be on the 3rd Saturday, November 21. A flea market for selling and swapping items is being planned for that date. More details on this later.

### APPLESOFT COMPILERS: WHAT'S THE BIG DEAL? by David Morganstein

In this article, we will discuss the recently released compilers for Applesoft programs, their advantages and disadvantages and discuss some caveats regarding their uses. Before that, we will talk about the whys and wherefores of compiling programs as opposed to interpreting (or assembling) them.

Just what is a Basic compiler and why would anyone want one? Well, if you only run other people's programs, you probably won't be interested in a Basic compiler. If however, you write programs in Applesoft and have from time to time said "Gee, this is taking a long time to run", then you may be interested in using a compiler to speed up an already developed and operational Applesoft program. (You may also be interested in studying your code to determine if some basic reworking will eliminate a lot of inefficient steps!! But that is another story.)

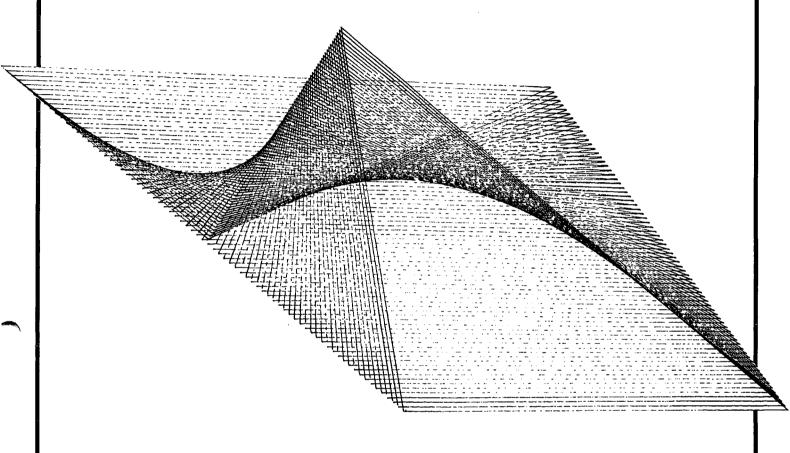
It may help to say that most users of Fortran, COBOL and PL/1 (there, I've said those nasty words) use compilers to convert their source code into fast running machine code. Then again, it may not help to say that. How does the APPLE convert your Applesoft program into a working solution? The answer is by means of the Applesoft interpreter found in the ROMs on the motherboard or loaded into a 16K memory board in slot zero. 16K memory board in slot zero.

Well, what is an interpreter and how does it differ from a compiler? An interpreter is a piece of software which reads through your Applesoft source program and, on a line-by-line basis, performs machine language routines to carry out the demands of the source code. Each time a line is encountered, the interpreter does its thing over again. Even if a line is in the middle of a lengthy loop, the interpreter takes its painstaking time re-interpreting the Basic instructions indicated. There is no attempt to modify your source code or produce a faster running version of the program with instructions that are closer to those understood by the 6502 microprocessor.

compiler, however, has a very different A compiler, nowever, has a very uniferent task. Running one does not actually exercise your program and yield the desired answer. The compiler has the task of converting your source code into a new program, often a program written in machine code, the microprocessor's native language. Given this new faster operating program you can now solve your problem by language. Given this new faster operating program, you can now solve your problem by going more directly to the microprocessor. Again, code within a loop is repeated, but the actual time to execute the loop is so

#### COMPUTER SYSTEMS DESIGNED FOR YOUR APPLICATION

### CUSTOM CONFIGURED TO MATCH YOUR NEEDS AND POCKETBOOK FROM \$29.95 to \$29,995



#### Government and Business Applications Including:

- \* Management Information Systems
- \* Word Processing
- \* Business Management and Accounting
- \* Database Applications and Inventory Systems
- \* Scientific and Engineering Analysis
- \* Education and Training

#### HLA Inc. Can Provide:

- \* Expert Consultation
- \* Off the Shelf Hardware and Software
- \* Custom Designed Hardware and Software
- \* Training and Operational Support
- \* Service at Your Site
- \* Extended Warranty

Most Major Microcomputers Available

For Further Information Call Howard Lefkowitz:

HLA Inc. 11508 Colt Terrace Silver Spring, Md. 20902 (301) 649-4298

An Authorized Apple Dealer

much less that great efficiencies can result from the compiling process. I say "can result" because they need not. It depends heavily on the quality of the compiler.

Thus, we see that a compiler can be used to provide faster running programs. However, if you are writing a program for a single run, to find one answer and then throw the program away, a compiler may offer you little. In fact, it may be a waste of time to make the effort needed to get a clean compilation (one that passes the grammatical requirements of the language) and then test it and correct it till it performs properly.

Another comparison between compiling and interpreting occurs during the development stage, getting the program to work correctly. Using an interpreter to develop the program is easier than having to use a compiler. Interpreters generally allow you to temporarily halt execution of programs, examine and change variables and then continue the program. It is easier to make quick changes and rerun the program till all works as it should. Relying on a compiler is a bit more cumbersome and slower. The compiling process is usually slower than the interpreting one (remember, they have different objectives..). The debugging process of correcting both syntax and logic errors is combined when using the interpreter but separate when using a compiler. Just because you get a "clean compile" doesn't mean that your program works! It just means that you have correctly spoken the language.

One big advantage about the new Applesoft compilers is that they work directly on developed Applesoft programs. You can build and debug your program using the benefits of the interpreter, then convert the program to machine code for faster running. This is definitely having the best of both worlds. There are a few Applesoft commmands which essentially have no meaning in the world of a compiled machine code environment and are therefore excluded, but they represent no real loss. Things like HIMEM are taken care of by the compiler when assigning variable space.

Well, what then are the disadvantages to using the new Applesoft compilers? There are several, not the least of which is that they are not cheap. The prices seem to run between \$100 and \$200, so far. The most important issue that I've seen is space. Most compilers for Fortran and COBOL produce object code which is shorter than the text file (source code) from which they are generated. Unfortunately, the Expeditor by On-Line Systems and the Hayden compiler both generate more compiled object code than Applesoft Basic source code. Thus, if you have a really big program, you may find that it must be segmented before you can get a compiled version. Depending on your program, trying to break it up into small separate pieces may be quite a job.

As an example, compiling even a minimum sized (2 sectors) Applesoft program will result in an 11-sectored Expeditor object

program. To be fair, this minimum is due to a "run time package" of machine language which is required to use the object code. This "run time package" need not be saved on disk with every compiled program, but must be in memory to use the program.

A second disadvantage deals with dynamic allocation of storage. That is, in Basic you can ask the program user how big an array is to be then substitute a variable in the DIM statement which defines the array. Using the Expeditor, you must statically dimension arrays with a constant (e.g. DIM(100)).

Another bugaboo is string length. Here again, since the compiler needs to know how big the variable space is to be, you must say how long a string is, or at least what the maximum length any element in an array is. For example, if the array NA\$(100) is to contain 100 names, you must tell the compiler what the longest name will be. It will set up 100 locations each capable of holding the longest name. This can be somewhat wasteful of space. The Applesoft interpreter does not do this, rather it allows each element to be as long as the remaining available space permits.

#### MINI FLOPPY DISKS FOR APPLE DISK DRIVES

KYBE sgl side, dbl density, soft sector 28.50 KYBE dual side, dbl density, soft sector (flippy) 45.00 MAXELL sgl side, dbl density, soft sector 44.00

#### PRINTWHEELS AND THIMBLES

QUME Std., AGT, and Diablo	6.40
QUME Special	7.90
NEC Spinwriter thimbles	13.95
88 char, metal printwheels	41.50
96 char. metal printwheels	49.95
Dual Plastic (Vydec type)	18.99

#### PIN-FEED PAPER

9 1/2 × 11 15# 3500 27.25 9 1/2 × 11 20# 2700 25.95 12 × 8 1/2 15# 3200 31.36 12 × 8 1/2 18# 2600 31.36 14 7/8 × 11 15# 3000 32.19 14 7/8 × 11 20# 2400 31.75

#### FORMS TRACTOR

Rutishauser, bidirectional 210.00 MODEM

Lexicon, LX-11 300 baud 145.00



Roberts Information Services, Inc (ROBINS) 8306 Hilltop Road Fairfax, VA 22031 703/560-5900 (across from the Post Office in Merrifield) Monday-Friday 9 to 5 Saturday 10 to 2 We ship by Capitol Messengers and UPS

703/560-5900



### STOCK OPTION ANALYSIS PROGRAM

Uses the Black-Scholes model to calculate the fair price of options. Then calculates expected profit (or loss) from any trade or spread.

Begins by calculating the prices of the stock over +/-3 std. dev. For each stock price the option price is calculated and the profit (or loss) determined. Each individual "transaction" is multiplied by its probability and summed to give the statistically expected profit (or loss). Can analyze Calendar (Horizontal) Spreads, Vertical Spreads, Straddles, involved spreads such as Butterfly Spreads, as well as Single transactions.

Most information can be stored on disk: an update program is provided. Files contain price and dividend information, expiration dates, and commission schedules. Commission schedules can be modified or new ones created.

Can be used with one or two disk drives and a printer. Hi-Res graphics can be saved on the disk for subsequent printing. A DEMO routine demonstrates these programs.

STOCK OPTION ANALYSIS PROGRAM \$250 Manual (alone) \$25

Req. Apple ||/||+, DOS 3.3 and (48K RAM, ROM Applesoft, AUTOSTART ROM) or (Lang. Card).
(Apple || and Applesoft are trademarks of Apple Computer, Inc.)

H&H Scientific specializes in investment software for the Apple II. Other products include STOCK MARKET UTILITY PROGRAMS and ELECTRONIC STOCK PACKAGE.

### H& H SCIENTIFIC



13507 Pendleton Street Fort Washington, MD 20744 Tel (301) 292-3100



### TWO PASCAL GRAPHICS UNITS

### by Ed Knepley

This article describes two APPLE Pascal graphics units. The first, an intrinsic unit, builds on two earlier WAP newsletter articles by Dr. Wo. This unit provides three HIRES graphics procedures - (1) Dump the screen to the Paper Tiger printer, (2) Save the screen to disk and (3) Load the screen from disk. The principle features are the capability to designate HIRES page 1 or page 2 as the object page in all three procedures, and to specify print density and picture placement for the screen dump procedure. The second unit, a Pascal regular unit, provides a second HIRES screen for language card users (page 2 isn't there in case you didn't look).

### THE HIRES UNIT

The HIRES UNIT is designed to be installed in the SYSTEM.LIBRARY file and will increase the size of the library by four blocks. An external procedure is declared within the unit. This is Dr. Wo's "FILLBLOCK" procedure as described in the May 1980 WAP newsletter. For your convenience it is repeated here (with minor modifications). As described in the May article FILLBLOCK checks every character for four special characters prior to sending the data to the Paper Tiger. The HIRES UNIT eliminates the need to check for everything except CTRL-C through the use of the UNITWRITE procedure and the MODE parameter of this procedure to disable APPLE Pascal's DLE conversion and automatic line feeds. The HIRES UNIT procedures are:

### THE PRINTSCREEN PROCEDURE

This procedure has the form

PRINTSCREEN(PAGE, DENSITY, JUSTIFY)

where the parameters allow you to specify which of the two pages are to be dumped, one of three print densities, and horizontal placement of the printed picture. The parameters are defined by the following type declaration

TYPE PAGE = 1..2; DENSITY = 8..12; JUSTIFY = (LEFT, RIGHT, CENTER);

The three usable Paper Tiger print densities in the graphics mode are 8.3, 10 and 12 characters per inch. These densities translate into picture widths of approximately 6.5, 5.5 and 4.4 inches respectively. The program assumes an 8.5 inch wide paper with one half inch left and right margins (this is easily modified). A density of 8.3 is obtained with a parameter value of 8, a density of 12 with a value of 12, and a density of 10 with any of the remaining three valid

values of the parameter (i.e., 9, 10 and 11). The JUSTIFY parameter allows the picture to be placed flush to the left or right margin or to be centered. Screen dumps with this procedure are fast. The output rate is limited by the speed of the Paper Tiger and not by the APPLE. A typical screen dump takes about one half minute.

### THE PUTFOTO AND GETFOTO PROCEDURES

These procedures have the form

PUTFOTO(PIXNAME, PAGE); GETFOTO(PIXNAME, PAGE);

where PIXNAME is a string variable containing the filename of the disk file of interest and PAGE is defined as above in PRINTSCREEN. PUTFOTO transfers the contents of the specified HIRES page to Disk II and GETFOTO performs the reverse operation. You might want to modify GETFOTO to protect yourself against the case where the filename you specify doesn't exist on the prefix disk by using the compiler error checking option in conjunction with APPLE Pascal's IORESULT function.

### WHAT IN THE BLAISES HAPPENED TO SCREEN TWO?

One of the few disadvantages in shifting from APPLE Basic to Pascal is the apparent loss of the second HIRES graphics screen. I say apparent because it's been there all along. The Pascal regular unit described in this article allows Pascal Turtle-graphics capabilities to be used with both HIRES pages. A word of caution is in order regarding implementation dependence of the method. Getting the second page requires tinkering with system internals. We can't depend on things remaining as they are with new releases. The technique of using Pascal's variant record structure to "PEEK" and "POKE" in memory — a requirement to get at page 2 — is well documented. An article by Dr. Wo in the October 1980 newsletter outlines the method for those who are not familiar with it. As you may have noticed, this same variant record scheme is employed in the HIRES UNIT also. The unit for two page Turtlegraphics is:

### THE TWOPAGE UNIT

This unit is a Pascal regular unit and is intended to be linked into a host program. Three procedures are provided by the unit:

DRAWPAGE(PAGENMBR); SHOWPAGE(PAGENMBR); MOVEPICS(PAGENMBR);

```
where the parameter is defined by the declaration
```

```
TYPE
PAGE = 1..2;
VAR
PAGENMBR : PAGE;.
```

Procedure DRAWPAGE determines which of the two screens will be used by the Turtle-graphics commands to follow. Procedure SHOWPAGE specifies the page to be displayed. Procedure MOVEPICS transfers the contents of the screen buffer designated by the parameter PAGENMBR to the other screen.

One note regarding the use of page two with Pascal - the Turtlegaphics procedure INITTURTLE does not work with page two. Clearing the screen, moving the Turtle to the center of the screen, and other functions of INITTURTLE must be accomplished by the programmer utilizing normal language features to do the job. All of

the other Turtlegaphics commands work as usual.

The combination of capabilities provided by the units in this article lend them-selves to numerous applications. How about doubling the normal resolution (and size) of HIRES graphics for pictures size) of HIRES graphics for pict destined for the printer? All that needed to double the resolution are pictures that is two screens and a procedure to plot t picture to a "pseudo" screen which is 3 X 280 instead of the usual 192 X 280. Once we have the picture plot both screens, back to back plotted using both screens, back to back calls of PRINTSCREEN - once for page 1 and once for page 2 - gives us our double resolution, double size hardcopy. The same concept in Basic. A The same in Bas equally well lized graphics Basic. works generalized package which provides windowing, scaling and clipping -together with single and double resolution hardcopy output is the subject of another article.

```
( *$S+*)
UNIT HIRES; INTRINSIC CODE 24 DATA 25;
INTERFACE
  TYPE
     PAGE = 1..2;

DENSITY = 8..12;

JUSTIFY = (LEFT, RIGHT, CENTER);
     FOTOFILE : FILE;
     TIGER : TEXT;
PROCEDURE GETFOTO(PICNAME : STRING; PAGENMBR : PAGE);
PROCEDURE PUTFOTO(PICNAME : STRING; PAGENMBR : PAGE);
PROCEDURE PRINTSCREEN(PAGENMBR : PAGE; CPI : DENSITY; MARGIN : JUSTIFY);
IMPLEMENTATION
   CONST
     SCREENSTART = 8192;
     SCREENSIZE = 16;
   TYPE
     FOTO = PACKED ARREST FOTOUNION = RECORD CASE BOOLEAN OF CADDRS
     FOTO = PACKED ARRAY[0..8191] OF 0..255;
                          TRUE: (ADDRS : INTEGER):
                          FALSE : (CONTENTS : FOTO);
                     END
  ADDRS = ARRAY[0..5] OF INTEGER:
   VAR
     BLOCK: PACKED ARRAY[0..6] OF CHAR; PICTURE: FOTOUNION; BLOCKSTRANSFERRED: INTEGER;
  PROCEDURE FILLBLOCK(POINTERS : ADDRS);
     EXTERNAL;
   PROCEDURE GETFOTO;
     BEGIN
       PICTURE.ADDRS := PAGENMBR * SCREENSTART;
RESET(FOTOFILE, PICNAME);
BLOCKSTRANSFERRED := BLOCKREAD(FOTOFILE, PICTURE.CONTENTS , SCREENSIZE, 0);
     CLOSE(FOTOFILE,LOCK);
END; (* GETFOTO *)
```

```
PROCEDURE PUTEOTO:
  REGIN
    PICTURE.ADDRS := PAGENMER * SCREENSTART:
    REWRITE(FOTOFILE, PICNAME);
   RI OCKSTRANSFERRED != BLOCKWRITE(FOTOFILE, PICTURE, CONTENTS +, SCREENSIZE, O);
   CLOSE(FOTOFILE*LOCK);
  ENTIL (* PHIENTO *)
PROCEDURE PRINTSCREEN:
  CONST
    BOTS8 = 42.9;
   DOTS10 = 51.40
   DOTS12 = 64.2:
    STRIP : PACKED ARRAY[0..279] OF CHAR;
   STRIPNUMBER, SPACE : INTEGER;
    NORMAL, ENHANCED, CPI8, CPI10, CPI12, CPINCH, GRAFICS,
    VERTAB, LINEFEED, FORMFEED, RETURN : CHAR;
   PADDING : PACKED ARRAYLO.. 2013 OF CHAR;
   DPI : REAL;
  FUNCTION JUSTIFICATION : INTEGER;
    REGIN
      IF CPI IN [8,10,12] THEN
        CASE CPI OF
          8 : DPI := DOTS8;
          10 : DPI := DOTS10;
          12 : DPT := BOTS12
        END (* CASE *)
      ELSE
        DPI := DDTS10;
      CASE MARGIN OF
       LEFT : JUSTIFICATION := 0;
        RIGHT : JUSTIFICATION := TRUNC(7.5 * DPI - 280);
        CENTER : JUSTIFICATION := TRUNC(0.5 * (7.5 * DPI - 280));
      END (* CASE *)
    END; (* JUSTIFICATION *)
  PROCEDURE TURNONGRAPHICS;
    REGIN
      NORMAL := CHR(2);
      ENHANCED := CHR(1);
      GRAFICS := CHR(3);
      CPI8 := CHR(28);
      CPI10 := CHR(29);
      CPI12 := CHR(30);
      VERTAB := CHR(11);
      RETURN := CHR(13);
      LINEFEED := CHR(10);
      FORMFEED := CHR(12);
      IF CPI IN [8,10,12] THEN
        CASE OPT OF
          8 : CPINCH := CPI8;
          10 : CPINCH := CPI10;
          12 : CPINCH := CPI12
```

END (\* CASE \*)

UNITCLEAR(6);

CPINCH := CPI10;

REWRITE(TIGER, 'PRINTER: ');

ELSE

```
WRITE(TIGER):
        WRITE(TIGER - GRAFICS ):
        WRITE(TIGER, GRAFICS, CPINCH)
      END; (* TURNONGRAPHICS *)
    PROCEDURE GETSTRIP(STRIPNUMBER : INTEGER);
        SCREENROW. RYTENIMER. BLOCKNUMBER. FIRSTBYTE : INTEGER;
        POINTERS : ADDRS:
      REGIN
        FIRSTBYTE := PAGENMBR * SCREENSTART;
        FOR SCREENROW := (A*STRIPNUMBER) TO (6*STRIPNUMBER+5) DO
          POINTERSESCREENROW MOD 63 := FIRSTBYTE+40*(SCREENROW DIV 64)
                                        +128*((SCREENROW MOD 64)DIV 8)
                                        +1024%(SCREENROW MOD 8);
        FOR BLOCKNUMBER := 0 TO 39 DO
          BEGIN
            FILLBLOCK(POINTERS);
            MOVERIGHT(BLOCKEO],STRIPE7*BLOCKNUMBER],7);
            FOR RYTENUMBER := 0 TO 5 DO
              POINTERSEBYTENUMBER3 := POINTERSEBYTENUMBER3+1
          END (* FOR BLOCK... *)
      FND: (* GFTSTRIP *)
    PROCEDURE TURNOFFGRAPHICS;
      BEGIN .
        WRITE( TIGER, GRAFICS, NORMAL );
        WRITE(TIGER NORMAL, CPI10);
        CLOSE(TIGER)
      END; (* TURNOFFGRAPHICS *)
    BEGIN (* PRINTSCREEN *)
      SPACE := JUSTIFICATION;
      FILLCHAR(PADDING, 202, CHR(0));
      TURNONGRAPHICS;
      FOR STRIPNUMBER := 0 TO 31 DO
        BEGIN
          GETSTRIP(STRIPNUMBER);
          UNITWRITE(6, PADDING, SPACE, 0, 12);
          UNITWRITE(6,STRIP,280,0,12);
          WRITE(TIGER, GRAFICS, VERTAB)
        END;
      TURNOFFGRAPHICS
    END: (* PRINTSCREEN *)
  BEGIN (* MAIN *)
  END. (* MAIN *)
PAGE - 0
Current memory available:
                              8657
00001
00001
                                       MACRO TO PULL A WORD FROM
00001
                                       FTHE STACK AND SAVE IT IN
00001
                                       #A SPECIFIED LOCATION
00001
                                       .MACRO POP
00001
                                       PLA
00001
                                       STA %1
0000
                                       PLA
00001
                                       STA %1+1
00001
                                        . ENDM
00001
00001
2 blocks for procedure code 8149 words left
                                                                 contd.
```

7

#### PAGE - 2 FILLBLOC FILE: FILLBLOK

0021:			STRIP BITS AND DISTRIBUTE
00211			; TO BLOCK BYTES
0021;	A2 00		LDX #00
00231	A1 02		LDA @POINTER,X
00251	46	STRIPBIT	LSR A
	3E 0000		ROL BLOCK, X
00291			INX
002A1	The state of the s		CPX #07
	DOF7		BNE STRIPBIT
002E1	2017		and other art
002E1			DONE WITH THIS BLOCK?
002E			FIF NOT, ADJUST POINTERS
002E1			JAND GET THE NEXT SCREEN BYTE
	00		DEY
002E!			
002F1	10E/		BPL NEWBYTE
00311			
0031;			WHEN DONE, CHECK FOR CTRL-C
	A2 06		LDX #06
	BD 0000	TESTCHAR	LDA BLOCK,X
	C9 03		CMP #03
18200			BEQ ODDCHANGE
003A1		MORETESTS	
003B1	10F6		BPL TESTCHAR
00311			
00311			WHEN THROUGH TESTING
00311			FRETURN TO PASCAL
003111	A5 01		LDA PASCALHI
003F;	48		PHA
00401	A5 00		LDA PASCAL
00421	48		PHA
00431	60		RTS
00441			
0038*	0A		
00441	29 3E	ODDCHANGE	ANII #3F
	9D 0000		STA BLOCK, X
	4C 3A00		JMP MORETESTS
004C1			2000 0000000000000000000000000000000000
004C:			.END
00101			

#### PAGE - 3 FILLBLOC FILE:FILLBLOK SYMBOLTABLE DUMP

```
AB - Absolute LB - Label UD - Undefined MC - Macro RF - Ref DF - Def PR - Proc FC - Func PB - Public PV - Private CS - Consts
```

BLOCK PB ---: FILLBLOC PR ----: MORETEST LB 003A; NEWBYTE LB 0018; ODDCH ANG LB 0044; PASCAL AB 0000; PASCALHI AB 0001
PNTRSQ AB 0004; PNTRSQHI AB 0005; POINTER AB 0002; POINTERH AB 0003; POP MC ----: STRIPRIT LB 0025; TESTCHAR LB 0033
ZERO LB 0004;


#### PAGE - 4 FILLBLOC FILE: FILLBLOK

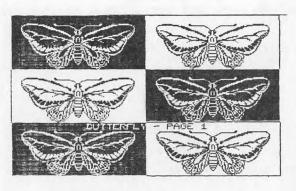
Current minimum space is 7982 words

Assembly complete: 103 lines
O Errors flassed on this Assembly

```
( *$S+*)
UNIT TWOPAGES
INTERFACE
  TYPE
   PAGE = 1 . . 2;
 PROCEDURE DRAWPAGE( PAGENMBR : PAGE );
 PROCEDURE SHOWPAGE(PAGENMBR : PAGE);
 PROCEDURE MOVEPICS(PAGENMBR : PAGE);
IMPLEMENTATION
  CONST
    PAGE1ADDR = 8192; (* START OF HIRES PAGE 1 *)
    PAGE2ADDR = 16384 (* START OF PAGE 2 *)
    TOPOFHEAP = 24576; (* TOP OF RESERVED MEMORY SPACE FOR HIRES *)
 TYPE
   BYTE = 0..255;
    FOTO = PACKED ARRAYLO..81913 OF BYTE;
    FOTOUNION = RECORD
                  CASE BOOLEAN OF
                    TRUE : (ADDRESS : INTEGER);
                   FALSE: (CONTENTS: 1FOTO)
                END;
   PAB = PACKED ARRAYEO..13 OF BYTE;
    THREETYPE = RECORD
                  CASE INTEGER OF
                 1 : (ADDR : INTEGER);
                   2 : (PABPTR : †PAB);
                   3 : (INTFTR : †INTEGER)
                END;
  VAR
   PAGE1, PAGE2 : FOTOUNION;
   TABLE : THREETYPE;
 PROCEDURE INITIALIZE;
      HEAPTOP : THREETYPE;
    BEGIN
      PAGE1.ADDRESS := PAGE1ADDR;
      PAGE2.ADDRESS := PAGE2ADDR;
      TABLE.ADDR := 254;
      TABLE.ADDR := TABLE.INTPTR++14;
      HEAPTOP.ADDR := TOPOFHEAP;
      RELEASE (HEAPTOP, INTPTR)
    ENII;
  PROCEDURE DRAWPAGE;
  (* SELECT PAGE TO BE DRAWN *)
       TABLE.INTPTR1 := PAGENMBR
     ENII
```

```
PROCEDURE SHOWPAGE;
 (* SELECT PAGE TO BE DISPLAYED *)
     HGR : INTEGER;
     HIRES : THREETYPE;
    BEGIN
     HGR := -16300;
     IF PAGENMBR = 2 THEN
         HGR := -16299;
     HIRES.ADDR := HGR;
                          (* EQUIV. TO *)
     HIRES.PABPTR1000 := 0; (* BASIC POKE *)
 PROCEDURE MOVEPICS;
    REGIN
     CASE PAGENMER OF
       1 : MOVERIGHT(PAGE1.CONTENTS1,PAGE2.CONTENTS1,8192);
       2 : MOVELEFT( PAGE2.CONTENTS1, PAGE1.CONTENTS1,8192)
    END; (* MOVEPIX *)
BEGIN (* MAIN *)
 INITIALIZE;
ENII.
```





### Columbia Computer Systems

### The discount house that takes a BIG bite out of hardware and software prices.

DESCRIPTION	LIST \$	SALE \$	DESCRIPTION	LIST \$	SALE \$
Apple Computer			Hayes Microcomputer		
Apple II or II+, 48K	1,530.00	1,299.00	MMII, Micromodem for the Apple	379.00	307.95
Apple II or II+, 16K	1,345.00	1,249.00	Datacomm, Pascal Communications Software	50.00	40.00
Disk II with DOS 3.3 Controller	645.00	555.00	Smartmodem Direct Connect-RS232	279.00	235.00
Disk II	525.00	475.00	NEC Spinwriters and Monitors		
Amdek			5510, RO RS232 w/o Tractor	3,055.00	2,595.00
Color 1, 13" Color Monitor	449.00	386.00	5515, RO RS232 w/o Tractor (Diablo		
1006, 12" Green Phosphor Monitor	199.00	169.95	Compatible)	3,135.00	2,695.00
100, 12" b&w Monitor	169.00	149.95	5520, KSR RS232 w/o Tractor	3,415.00	3,095.00
Epson America			5525, KSR RS232 w/o Tractor (Diablo		
MX-100, 132 Column Printer	995.00	775.00	Compatible)	3,455.00	3,055.00
MX-70, 80 Column Printer	449.00	379.00	5530, RO Cent I/F w/o Tractor	3,040.00	2,585.00
MX-80, 80 Column Printer	645.00	475.00	HOR, Horizontal Tractor (Max 4-part Forms)	155.00	135.00
MX-806, MX-80 with Hi-Res Graphics	695.00	549.95	VERT, Vertical Tractor (Heavy Duty)	230.00	189.00
MX-80 F/T, MX-80 with Friction & Tractor Feed	745.00	579.00	JB-1201M(A), High Res. Green Monitor	285.00	239.00
MX-806 F/T, MX-80 with Hi-Res Graph &			JC-1202DH(A), High Res Color Monitor		
Friction & Tractor	795.00	655.95	w/RGB Input	1,195.00	1,025.00
8915, Graftrax-80	95.00	80.00	PC-80191A, RGB Cable for JC-1202DH(A)	19.95	17.95
8131, Apple Parallel Interface	85.00	69.95	LKJ Enterprises		
8141, Serial Interface	75.00	65.00	Letter Perfect Word Proc. Syst. (48M)	149.95	124.95
8161, IEEE 488 Interface	60.00	52.50	Edit 6502	49.95	42.95
8220, TRS-80 Interface	35.00	31.95	Lower Case Generator	34.95	28.95
8230, Apple Parallel Cable	25.00	22.50	Personal Software		
8260, IEEE 488 Interface Cable	25.00	22.50	VisiCalc 3.3, (48+) — Special —	199.95	154.95
8150, Serial Interface w/2K Buffer	149.00	129.95	VisiDex (48+)	199.95	169.95
8151, Serial Interface w/2K Buffer &			VisiPlot (48M)	179.95	152.95
Current Loop	160.00	138.95	VisiTrend/VisiPlot (48M)	259.95	220.95
Mountain Computer, Inc.			VisiTerm (32M)	149.95	127.95
MHP-X003, The Clock	280.00	250.00	Desktop Plan II (32M)	199.95	169.95
MHP-X004, 100,000 Day Clock w/Charger	375.00	309.00	CCA Data Management 3.3 (48+)	199.95	169.95
MHP-X024, Expansion Chassis	750.00	649.95	Software Publishing, Inc.		
MHP-X028, Mark Sense Card Reader	1,195.00	1,046.00	PFS (Personal Filing System) (48M)	95.00	76.95
MHP-X031, CPS Multi-Function Card	239.00	179.95	PFS: Report (48M)	95.00	76.95
CPS Cables			Blank Diskettes		
MHP-X036, CPS to Centronics (or Epson)	24.95	21.95	Dysan, Pkg. of 10	50.00	42.95
MHP-XIDS, CPS to IDS Printers Printer	24.95	21.95	Maxell, Pkg. of 10	55.00	46.95

- VISA, MC add 3% (include card number and expiration date).
- Money order, certified check, cashier's check or bank wire deposit accepted.
- Allow 3 weeks for personal check to clear.
- DC residents add 6% tax. If tax exempt, include number.
- Prices subject to change without notice—all items subject to availability.
- + = Applesoft M = Machine code
  - Include \$2.50 for postage and handling per software shipment.
  - Hardware shipped via UPS FOB Washington, D.C.
  - CODs require 10% deposit—all COD charges to be paid by customer.



Columbia Computer Systems P.O. Box 40813 Washington, DC 20016

Call (202) 364-0273 any time, every day Apple and Applesoft are registered trademarks of Apple Computers, Inc.



### APPLE TO EPSON MX-8Ø GRAPHICS DUMP with or without the

### GRAFTRAX PROM SET by Andrew E. Scheck and Terry E. Phillips

The seeming lack of compatibility between the Epson's TRS-80 based graphics and the APPLE's Hi-Resolution graphics is graphics APPLE's Hi-Resolution graphics is unfortunate and frustrating for those of us who own such a fine, yet inexpensive, printer as the MX-80. Recently, this situation has been remedied somewhat by the introduction of a retrofit PROM set (GRAFTRAX 80 Graphics by Epson) designed to yield APPLE compatible bit-mapped graphics from the Epson at a cost of approximately \$90. But, in addition to the purchase of a PROM set, a software driver is also required to actually achieve a dump of the Hi-Res page to the printer. printer.

Just such a program is presented in Listing A. This program will allow you to dump either Hi-Res page to the printer in a 2.67 X 4.67 inch format in about 40 seconds. The program is 145 bytes long and although it is not reloctable it is easily changed to be run from any convenient location. And for those of you who are in a hurry to dump graphics onto your printer right now, or possibly you are somewhat strapped financially, the program presented in Listing B may be of interest. It is designed to convert the bit-mapped graphics of the APPLE into the equivalent TRS-80 Hi-Res page to the printer WITHOUT the \$90 PROM set. The printed output is in either a 5.6 X 15.6 inch format or a 5.6 X 7.8 inch format, depending on whether the 'FULL' or 'COMPRESSED' mode is selected. The selection is determined by the contents of zero-page location \$FF (Decimal 255), which must be set prior to running this routine. A value of \$40 (Decimal 64) will set the 'COMPRESSED' running this routine. A value of \$40 (Decimal 64) will set the 'COMPRESSED' mode, and a value of \$00 (Decimal 00) will set the 'FULL' mode. The program is 164 bytes long and is completely relocatable. Either program can be executed in the immediate mode or called from within a program (see note below).

The need for two printing modes second program is a result differences in the incremental the the differences in the incremental spatial resolution of the X and Y axes in both the APPLE and the printer (when printing the TRS-80 graphics characters). This results in a somewhat asymmetric output when a one-to-one correspondence is made between an APPLE's graphic bit and a graphic character pixel. Therefore, two printing modes have been coded, and either may be selected to fit a particular application. The 'FULL' mode generates a one-to-one correspondence between a graphic bit and character pixel. This mode generates a 5.6 X 15.6 inch output and is probably spatial

best suited for plotting graphs. In the 'COMPRESSED' mode, the bit resolution of the APPLE's X axis was divided by two, so that the final printer output is approximately symmetric in the two dimensions: a 5.6 X 7.8 inch output. This was accomplished by logically ORing each graphic bit with its horizontal neighbor to derive a composite bit which was then used to generate a graphic character pixel.

For the printing of Hi-Res pictures that are principally black on a white background, such as the portraits found in Volume 4 of Apple's Contributed Software Library, it is necessary to change the BEQ at line 53 in the first program and line 71 in the second program to BNE.

The programs require Applesoft in ROM and that \$E6 be set to either page 1 or 2 (\$20 or \$40, respectively - this is done for or \$40, respectively - this is done for you by Applesoft whenever the Hi-Res mode is executed, i.e. HGR or HGR2). As written the programs were run with the Tymac card. Other cards should work with the second program, provided there is either software or hardware control of bit 7. The first program, in addition to requiring control of bit 7, will probably require that the address of the Printer Ready bit (tested in the COUT routine, line 88) be changed to that used by your particular interface card.

Note: The second routine should not be executed by a DOS 'BRUN' command. It should be BLOADed first, then run. If it is BRUN, it will execute properly, but the APPLE will fail to return normally, i.e. the keyboard will not function until RESET is hit, which brings the machine back to consciousness. This appears to be true for any machine language routine that outputs a character via the \$FDEB output hook under DOS control. If this turns out to be a problem, a possible solution is to substitute the normal output routine with one like the short 4-line program at the bottom of Listing A. This output routine was designed for the Tymac card in slot #1. By using this output routine, DOS and the interface card never know what's being printed, which can eliminate a lot of problems. To use this routine, simply tack it at the end of your program and change all COUT's from \$FDEB to its beginning address. Note that with this change the program is not relocatable. Also note that a BRUN EPSON GRAPHICS DUMP, A\$200 is an ideal place to run either routine.

```
LISTING A
```

```
SOURCE FILE: GRAFTRAX.SOURCE
---- NEXT OBJECT FILE NAME IS GRAFTRAX.OBJ
Ø3ØØ:
                   1
                              ORG
                                    $Ø3ØØ
ØØ41:
                   2
                     Α
                              EQU
                                    $41
ØØ4B:
                   3 K
                              EQU
                                    $4B
ØØ9D:
                   4 CNTR
                              EQU
                                    $9D
ØØ9E:
                   5 DATA
                              EQU
                                    $9E
ØØEØ:
                   6
                     XL
                              EQU
                                    $EØ
ØØE1:
                   7
                     XН
                              EQU
                                    $E1
ØØE2:
                   8 Y
                              EQU
                                    $E2
0030:
                   9 BITMASK EQU
                                    $30
ØØ26:
                  10 BASE
                              EQU
                                    $26
F411:
                  11 HPOSN
                              EQU
                                    $F411
F5Ø4:
                  12 INCRY
                              EQU
                                    $F5Ø4
CØ9Ø:
                  13 OUTPUT
                              EQU
                                    $CØ9Ø
C1C1:
                  14 DONETST EQU
                                    $C1C1
ØØ1B:
                  15 ESC
                              EQU
                                    $1B
ØØØD:
                  16 CR
                              EQU
                                    $ØD
ØØØA:
                  17 LF
                              EQU
                                    $ØA
Ø3ØØ:
                  18
                     ************
Ø3ØØ: A9 ØD
                                               START NEW LINE
                  19
                              LDA
                                    #CR
0302:20 91
                  2Ø
                              J.SR
           Ø3
                                    COUT
Ø3Ø5:A9 ØA
                  21
                              LDA
                                    #LF
Ø3Ø7:2Ø 91
                  22
                              JSR
            03
                                    COUT
Ø3ØA:A9 1B
                  23
                              LDA
                                    #ESC
                                               SET 8 DOTS/LINE FEED
Ø3ØC:2Ø 91 Ø3
                  24
                              JSR
                                    COUT
Ø3ØF: A9 41
                  25
                              LDA
                                    #A
Ø311:2Ø 91
            Ø3
                  26
                              JSR
                                    COUT
Ø314:A9
        Ø8
                  27
                              LDA
                                    #$Ø8
Ø316:2Ø 91
                  28
            Ø3
                              JSR
                                    COUT
Ø319:A9 ØØ
                  29
                              LDA
                                    井事のの
                                               :SET X=Ø & Y=Ø
Ø318:85 E2
                     NEWROW
                              STA
                  3Ø
                                    Υ
Ø31D:48
                              PHA
                                               SAVE Y FOR THIS PASS
                  31
                              LDA
Ø31E:A9 ØØ
                  32
                                    #$ØØ
Ø32Ø:85 EØ
                 33
                              STA
                                    XL
Ø322:85 E1
                  34
                              STA
                                    XH
Ø324:A9 1B
                  35
                                               :SET 280 COLUMN GRAPHICS
                              LDA
                                    #ESC
Ø326:2Ø 91
                 36
                              JSR
                                    COUT
Ø329:A9 4B
                  37
                              LDA
                                    #K
Ø32B:2Ø 91
                  38
                              JSR
                                    COUT
Ø32E:A9 18
                  39
                              LDA
                                    #$18
Ø33Ø:2Ø 91 Ø3
                              JSR
                  40
                                    COUT
Ø333:A9
        Ø1
                  41
                              LDA
                                    #$Ø1
Ø335:2Ø 91
                              JSR
            Ø3
                  42
                                    COUT
Ø338:A9 Ø8
                  43 NXTCHR
                              LDA
                                    #$Ø8
                                               :B ROWS/PASS
Ø33A:85 9D
                  44
                              STA
                                    CNTR
Ø33C:A4 E1
                  45
                              LDY
                                               :FIND GRAPHICS BYTE
                                    XH
Ø33E:A6 EØ
                  46
                              LDX
                                    XL
                              LDA
Ø34Ø:A5 E2
                  47
                                    Υ
Ø342:2Ø 11 F4
                              JSR
                                    HPOSN
                  48
Ø345:18
                  49 LOOP
                              CLC
Ø346:B1 26
                  5Ø
                              LDA
                                    (BASE), Y
Ø348:25
                                               :MASK OF ALL BUT ACTUAL BIT
        30
                  51
                              AND
                                    BITMASK
Ø34A: 29
        7F
                  52
                              AND
                                    #$7F
                                               BIT NOT SET
Ø34C:FØ Ø1
                 53
                                    CLRC
                              BEO
Ø34E:38
                 54
                              SEC
                                               :BIT SET
                                    DATA
                                               BUILD DATA BYTE
Ø34F:26 9E
                 55
                    CLRC
                              ROL
                                               NEXT Y
Ø351:2Ø Ø4
                                    INCRY
                 56
                              JSR
Ø354:E6 E2
                  57
                              INC
Ø356:C6 9D
                  58
                              DEC
                                    CNTR
Ø358:DØ EB
                 59
                              BNE
                                    LOOP
Ø35A:A5 9E
                              LDA
                                    DATA
                                               PRINT DATA
                                                                          contd.
                  60
```

Ø350:20 <b>9</b> 1 Ø3	61	JSR COUT	
Ø35F:E6 EØ	62	INC XL	
Ø361:DØ Ø2	<b>6</b> 3	BNE SKIP	
Ø363:E6 E1	64	INC XH	
Ø365:A5 EØ	65 SKIP	LDA XL	
Ø367:C9 18	66	CMP #\$18	
0369:D0 04	<b>6</b> 7	BNE NXTCOL	
Ø36B:A5 E1	68	LDA XH	
Ø36D:DØ Ø7	69	BNE NXTROW	
Ø36F:18	7Ø NXTCOL	CLC	NOT DONE YET
Ø37Ø:68	71	PLA	RESTORE TOP OF ROW
Ø371:48	72	PHA	
Ø372:85 E2	73	STA Y	
Ø374:9Ø C2	74	BCC NXTCHR	;ALWAYS TAKEN
Ø376:A9 ØD	75 NXTROW	LDA #CR	;END THIS PASS
Ø378:2Ø 91 Ø3	76	JSR COUT	
Ø378:A9 ØA	77	LDA #LF	
Ø37D:2Ø 91 Ø3	78	JSR COUT	
Ø380:68	79	PLA	;CHECK FOR END
Ø381:A5 E2	8Ø	LDA Y	
Ø383:C9 CØ	81	CMP #\$CØ	
Ø385:DØ 94	82	BNE NEWROW	
Ø387:A9 1B	<b>8</b> 3	LDA #ESC	RESET 6 LINES/INCH
<b>19</b> 389:20 91 <b>0</b> 3	84	JSR COUT	
Ø38C:A9 32	85	LDA #\$32	
Ø38E:4C 91 Ø3	86	JMP COUT	
Ø391:8D 9Ø CØ	87 COUT	STA OUTPUT	
Ø394:2C C1 C1	88 AGAIN	BIT DONETST	
Ø397:3Ø FB	89	BMI AGAIN	
Ø399:6Ø	7Ø	RTS	

### \*\*\* SUCCESSFUL ASSEMBLY: NO ERRORS

9E Ø31B Ø365	BITMASK DATA NEWROW SKIP AGAIN	ØD 41 EØ Ø338 Ø36F CØ9Ø	CR A XL NXTCHR NXTCOL OUTPUT	4B E1	XH LOOP NXTROW		CLRC COUT
	CLRC DATA INCRY NEWROW OUTPUT	9D C1C1 4B Ø338	AGAIN CNTR DONETST K NXTCHR SKIP	Ø391 1B ØA	BASE COUT ESC LF NXTCOL XH	ØD F411 Ø345 Ø376	BITMASK CR HPOSN LOOP NXTROW XL contd.

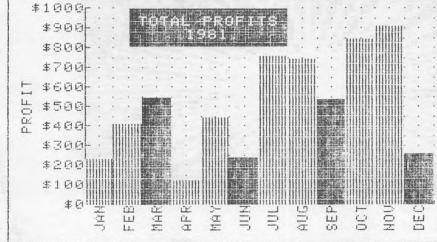
```
SOURCE FILE: EPSON GRAPHICS5. SOURCE
---- NEXT OBJECT FILE NAME IS EPSON GRAPHICS5.OBJ
0300:
                             ORG
                                  $0300
                  1
:0000
                    ***********
0300:
                    * APPLE II HI-RES SCREEN DUMP *
                  3
0300:
                  4
                       WITH EPSON MX-80 CHAR SET
                  5
0300:
                   *
0300:
                  6
                   *
                         BY
                              TERRY E. PHILLIPS
                  7
0300:
                    *
                              ANDREW E. SCHECK
0300:
                  8
0300:
                  9
                             MAY 18, 1981
0300:
                 10 *****************
0006:
                 11 CODE
                                  $06
                             EQU
                 12 COUNTER2 EQU $07
0007:
0008:
                 13 COUNTER3 EQU $08
0009:
                 14 MASK
                             EQU
                                  $09
                 15 DIRCOD
COAAs
                             EQU
                                  $AA
                             EQU
0019:
                 16 DATA
                                  $19
001A:
                 17 STORAGE EQU
                                  $1A
001B:
                 18 COMPRES EQU
                                  $1B
0026:
                 19 BASE
                             EQU
                                  $26
0030:
                 20 BITMASK EQU
                                  $30
:d800
                 21 CTRL.M
                            EQU
                                  $8D
008F:
                 22 CTRL.0
                             EQU
                                  $8F
0092:
                 23 CTRL.R
                             EQU
                                  $92
                 24 GRAFCHR EQU
00A0:
                                  $AO
OOBF:
                 25 MAX.Y
                             EQU
                                  191
0117:
                 26 MAX.X
                             EQU
                                  279
04F9:
                 27 CHRMASK EQU
                                  $04F9
F411:
                 28 HPOSN
                             EQU
                                  $F411
                 29 DECRX
                                  $F467
F467:
                             EQU
                 30 INCRX
                            EQU
F48A:
                                  $F48A
                             EQU
F4D5:
                 31 DECRY
                                  $F4D5
F4D3:
                 32 INTY
                             EQU
                                  $F4D3
F465:
                 33 INTX
                             EQU
                                  $F465
FDED:
                 34 COUT
                             EQU
                                  $FDED
                 35
0300:
                   *
0300:
                 36 *
0300:
                 37 *
                                  #CTRL.M
                                             :CLEAR PRINTER BUFFER
0300:A9 8D
                 38
                            LDA
0302:20 ED FD
                 39
                             JSR
                                  COUT
                                  #$FF
0305:A9 FF
                 40
                            LDA
0307:8D F9 04
                 41
                             STA
                                  CHRMASK
                                             SET UP GRAPHICS CHARS
030A:85 09
                 42
                            STA
                                  MASK
                                             ;ALL BITS GOOD
030C: A9 8F
                 43
                            LDA
                                  #CTRL.O
030E:20 ED FD
                 44
                             JSR
                                             SET COMPRESSED CHAR MODE
                                  COUT
0311:A2 00
                 45
                            LDX
                                             SET VERTICAL
                                  #$00
                            LDY
                                             AND HORIZONTAL
0313:A0 00
                 46
                                  #$00
                                             SCREEN COORDINATES
                 47
                            LDA
0315:A9 BF
                                  #MAX.Y
0317:20 11 F4
                 48
                            JSR
                                  HPOSN
                                             CALCULATE ADDRESS
031A:A9 5D
                 49
                            LDA
                                  #MAX.X/3
                                             :HORIZONTAL PASSES
031C:24 1B
                 50
                            BIT
                                  COMPRES
                                             SET UP COUNTER
031E:50 01
                 51
                             BVC
                                  COUNT3
                                             DEPENDING ON
0320:4A
                 52
                            LSR
                                  Α
                                             : MODE SELECTED
0321:85 08
                 53 COUNT3
                            STA
                                  COUNTER3
                                             BY BIT 6 IN LOC.
0323:A9 60
                 54 COUNT2
                            LDA
                                  #MAX.Y/2+1 ; VERTICAL PASSES
0325:85 07
                 55
                             STA
                                  COUNTER2
                                  #DIRCOD
                                             ; WILL CONTROL THE MODE
                 56 COUNT1
                            LDX
0327:A2 AA
0329:86 06
                 57
                             STX
                                  CODE
                                             OF THE INCR/DECR X & Y SUBROUTINES
032B:A2 06
                            LDX
                                  #$06
                                             NUMBER OF BITS/CHAR
                 58
                                                                          contd.
```

·					
032D:24 1B		GET1		COMPRES	· · ·
032F:B1 26	60			(BASE),Y	
0331:25 30	61		AND	BITMASK	; MASK OFF EXTRA BITS
0333:29 7F	62		AND	# <b>\$</b> 7F	;CLEAR BIT 7
0335:50 OD	63		BVC	FULL1	;BRANCH IF FULL MODE
0337:85 1A	64		STA	STORAGE	;SAVE BIT
0339:20 BA F4	65		JSR	INCRX	GOTO NEIGHBORING BIT
033C:B1 26	66		LDA	(BASE),Y	REPEAT PROCESS
033E:25 30			AND		·
0340:29 7F			AND		; ALWAYS CLEAR BIT 7
0342:05 1A					'OR' ADJACENT BITS
0344:18		FULL1			,
0345:F0 01				CLRC	; NOTHING PLOTTED HERE
0347:38	72		SEC		POINT PLOTTED HERE
0348:66 19		CLRC		DATA	
034A:A5 06					;SET 'N' FLAG FOR SUBROUTINES
					·
0340:70 02				COMPRS	·
034E:30 03				FULL2	•
0350:20 65 F4		COMPRS		INTX	· · · · · · · · · · · · · · · · · · ·
0353:06 06		FULL2		CODE	;SET 'N' WITH NEXT BIT-CODE
0355:18	79		CLC		; INIT. FOR SUBR.
0356:20 D3 F4			JSR	INTY	
0359:CA			DEX		; DECREMENT COUNTER
035A:D0 D1	82		BNE	GET1	
035C:A5 19	83		LDA	DATA	RIGHT JUSTIFY DATA BITS
035E:4A	84		LSR	Α '	•
035F:4A	85		LSR	A	
0360:25 09	86		AND	MASK	; MASK OFF EXTRA BITS
0362:18	87		CLC		PREPARE FOR ADD
0363:69 AO	88		ADC	#GRAFCHR	; INDEX INTO GRAPHICS CHARS
0365:20 ED FD	89		JSR	COUT	SEND TO PRINTER
0368:20 D5 F4	90		JSR	DECRY	MOVE Y COORDINATE TO BEGIN
036B:20 D5 F4	91		JSR	DECRY	; NEXT CHARACTER; WILL
03 <b>6E:C6</b> 07	92		DEC		"WRAP AROUND" IF AT AN EDGE
0370:F0 10	93		BEQ		THIS ROW FINISHED
0372:A9 03	94		LDA		• • • • • • • • • • • • • • • • • • • •
0374:24 1B	95		BIT		:SET-UP TO GET
0376:50 01	96		BVC		THE COUNTER
0378:0A	97			A	READY, DEPENDING
0379:AA	98	FULL3	TAX		ON MODE, TO
037A:20 67 F4				DECRX	
037D:CA	100		DEX		NEXT CHARACTER
037E:D0 FA	101		BNE	DECX	is a grown by a series of a grown as g
0380:F0 A5	102			COUNT1	; ALWAYS TAKEN
0382:A9 8D		CR	LDA	#CTRL.M	\$ LIPPAGE 1 LUCPIA
0384:20 ED FD	104			COUT	. DOINT CARRIAGE BETHEN
0387:C6 08	105		DEC	COUNTER3	; PRINT CARRIAGE RETURN
0389:08	105			COOMICKS	
038A:D0 0A			PHP	NOTE ACT	;SAVE BIT 7
	107			NOTLAST	•
038C:A9 OF	108			#\$OF	MASK FOR LAST TWO ROWS ONLY
038E:24 1B	109				; IF IN COMPRESSED MODE
0390:70 02		•			; OR JUST LAST ROW
0392:A9 03		mili Massis	LDA		; IF IN FULL MODE
0394:85 09		FULMASK		MASK	
0396:28		NOTLAST			RESTORE BIT 7
0397:10 BA				COUNT2	·
0399:A9 92				#CTRL.R	;TURN OFF COMPRESSED CHAR
039B:20 ED FD			JSR	COUT	
039E:A9 7F	117		LDA		; RESET CHARACTER SET
03A0:8D F9 04	118		STA .	CHRMASK	contd.

#### \*\*\* SUCCESSFUL ASSEMBLY: NO ERRORS

26	BASE	30	BITMASK	04F9	CHRMASK	0348	CLRC
06	CODE	1B	COMPRES		COMPRS		COUNT1
0323	COUNT2	0321	COUNT3		COUNTER2		COUNTER3
FDED	COUT	0382	CR		CTRL.M		CTRL.O
92	CTRL.R	19	DATA	F467	DECRX		DECRY
037A	DECX	AA	DIRCOD	0344	FULL1		FULL2
0379	FULL3	0394	FULMASK	032D	GET1		GRAFCHR
F411	HPOSN	F48A	INCRX	F465	INTX		INTY
09	MASK	0117	MAX.X	BF	MAX.Y		NOTLAST
1A	STORAGE					11 to 1 to 1	11001001

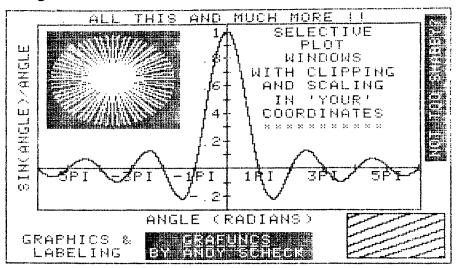
06	CODE	07	COUNTER2	08	COUNTER3	09	MASK
	DATA		STORAGE	1B	COMPRES	26	BASE
	BITMASK		CTRL.M	8F	CTRL.O	92	CTRL.R
-	GRAFCHR		DIRCOD	BF	MAX.Y	0117	MAX.X
	COUNT3		COUNT2	0327	COUNT1	032D	GET1
	FULL1		CLRC	0350	COMPRS	0353	FULL2
	FÚLL3		DECX	0382	CR	0394	FULMASK
	NOTLAST		CHRMASK	F411	HPOSN	F465	INTX
	DECRX		INCRX	F4D3	INTY	F4D5	DECRY
		, , , , , ,					
I had here had	Year Year Year 1						



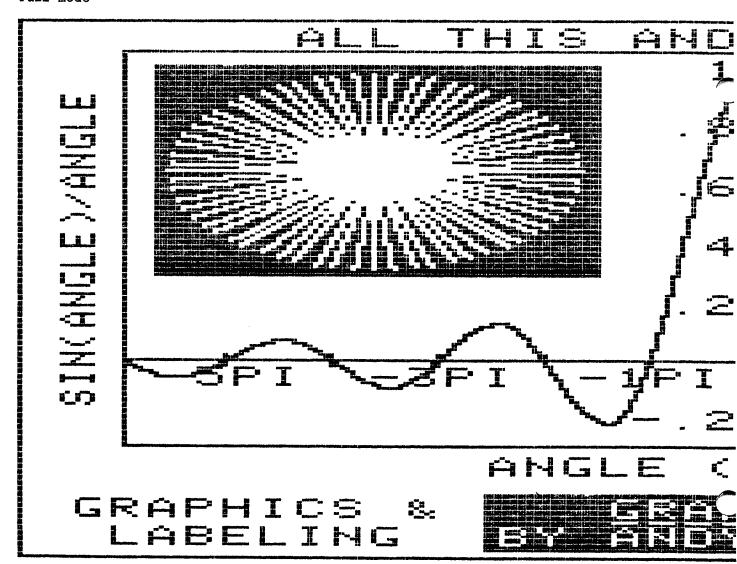
Program A using Graftrax Proms

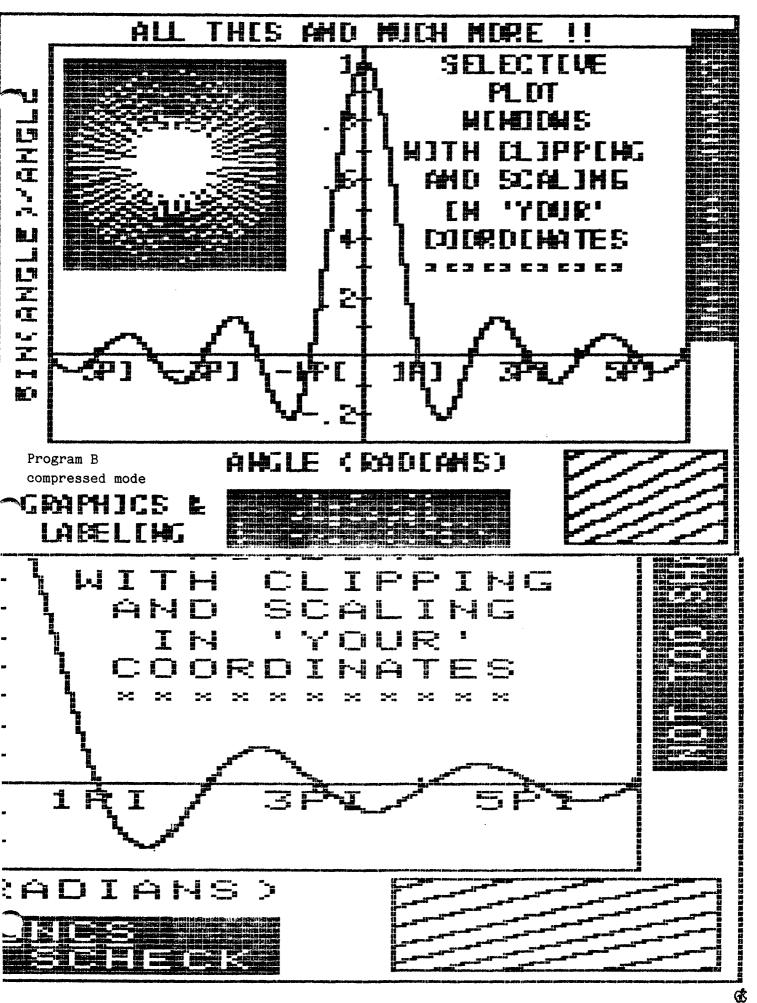


Program A using Graftrax Proms



Program B full mode





### QUESTIONS, QUESTIONS, QUESTIONS by Mark L. Crosby

- Q. How can I prevent a program from being stopped by hitting "RESET"? I want such a fix to continue execution of my program where it left off.
- A. In nibble Vol. 2, No. 5 1981 on page 93 is a machine-language interface by Gary Little to trap "RESET" when it is pressed. This interface requires that you have an active "ON ERR" statement in your program. When RESET is pressed, your "ON ERR GOTO" will be executed and your error handling subroutine will take over. The error that will be sent to your error subroutine is a zero (0) which is a "NEXT WITHOUT FOR ERROR". This is, of course, incorrect but knowing this you can work around it. A short program to illustrate is included below as is the machine-language required. Try hitting RESET while this program is running. To stop it, type Control-C.

```
IF PEEK (1010) = 16 THEN 20
     A = PEEK (1010):
B = PEEK (1011):
5
     C = PEEK (1012)
10
     PRINT CHR$(4)"BRUN RESET HANDLER"
     ON ERR GOTO 1000
PRINT "TEST ";
20
40
     GOTO 30
1000 IF PEEK (222) = 0 THEN 1100
1005 PRINT "STOPPED AT LINE ";
1010 PRINT PEEK (218) + PEEK (219) *
1015 PRINT " ERROR "; PEEK(222)
1020 POKE 1010, A : POKE 1011, B : POKE
     1012,C
1030 END
1100 GOTO 30
```

```
RESET HANDLER:
ENTER MONITOR AND TYPE:
CALL-151 (CR)
TYPE:
```

0300: A9 10 8D F2 03 A9 03 8D (CR) 0308: F3 03 49 A5 8D F4 03 60 (CR) 0310: 68 A8 68 A6 D6 9A 48 98 (CR) 0318: 48 20 EA 03 4C 12 D4 (CR)

TYPE: BSAVE RESET HANDLER, A\$300, L31

NOTE: THIS ONLY WORKS WITH THE AUTOSTART ROM IN PLACE

Due to the UNDERwhelming response of our readers, there are no more questions to answer this month. However, there are some "leftover" answers dealing with Hi-Res graphics that might be useful to those of you who would like to add some zest to your Applesoft graphics.

To SWIFTLY move Hi-Res Page 1 to Hi-Res Page 2, or vice versa, use the following routines. First load a picture on either page.

20 REM PAGE 1 TO PAGE 2

The routine above puts a monitor "MOVE" (M) command on the keyboard input buffer then calls the monitor line input routine (which executes the move). The "D823G" executes a return to BASIC afterwards.

For those of you who are interested, this routine will work for almost any area of memory - as long as there is no overlap between the source range and the destination range.

Have you ever wanted to be able to "HPLOT" a line so that it doesn't erase any other lines it runs through? The routines in Applesoft do permit "XDRAW"ing shapes in this mode (called Exclusive-OR) but what about lines?

Well, how about using a shape that has only one plotted line? This works very well and can be used in place of drawing lines in many instances. It is not any faster though as far as I can tell. The "shape" consists of a single plotted line moving to the right when ROTation is set to zero. A program illustrates its use:

```
DATA 1,0,4,0,5,0
XDRAW 1 AT 139,96:
10
                                 RETURN
      FOR I = 768 TO 773
      READ B
POKE I, B
30
40
      NEXT
      POKE 232,0: POKE 233,3
60
70
      HGR2
      FOR J = 25 TO 85 STEP 5
90
      SCALE = J
      FOR I = 0 TO 63
100
110
      ROT = I
120
      GOSUB 5
130
      NEXT
140
      NEXT
      SCALE= 255: ROT= 0
FOR Y = 0 TO 191
XDRAW 1 AT 0,Y
150
160
170
180
      NEXT
      FOR Y = 0 TO 95
190
      SCALE= Y + 1: ROT=
XDRAW 1 AT 0,Y
XDRAW 1 AT 0,191 - Y
                         ROT= 0
200
210
220
      ROT = 32
XDRAW 1 AT 254,Y
230
240
     XDRAW 1 AT 254,191 - Y
250
260 NEXT
```

Please don't be shy about sending your questions in - we need your support to "stay in business" in this column as well as in every club endeavor.

### Columbia Computer Systems

### The discount house that takes a BIG bite out of game prices.

					1				
PROGRAM	SYSTEM	MFG	LIST \$	SALE\$	PROGRAM	SYSTEM		LIST \$	SALE\$
Galactic Saga:					Snoggle	D48M	BS	24.95	20.95
I Galactic Empire	D48+	BS	24.95	19.95	The Prisoner	D48M	EW	29.95	24.95
II Galactic Trader	D48+	BS	24.95	19.95	Operation Apocalypse	D48M	ST	59.95	48.95
III Galactic Revolution	D48+	BS	24.95	19.95	Cartels & Cutthroats	D48M	ST	39.95	33.95
IV Tawala's Last Redoubt	D48+	BS	29.95	22.95	Torpedo Fire	D48M	ST	59.95	48.95
Galactic I, II & III			74.85	55.00	Warp Factor	D48M	ST	39.95	33.95
Galactic I, II, III & IV			104.80	75.95	Computer Quarterback	D48M	ST	39.95	33.95
Adventure	D48+	MS	29.95	25.95	Computer Conflict	D48M	ST	39.95	33.95
Stellar Trek	D48+	RC	24.95	19.95	Computer Air Combat	D48M	ST	59.95	49.95
Datestones of Ryn	D48+	AS	19.95	15.95	Computer Napoleonics	D48M	ST	59.95	49.95
Morloc's Tower	D48+	AS	19.95	15.95	Computer Ambush	D48M	ST	59.95	49.95
Temple of Apshai	D48+	AS	39.95	32.95	Computer Bismarck	D48M	ST	59.95	49.95
Hellfire Warrior	D48+	AS	39.95	32.95	Gorgon	D48M	SS	39.95	33.95
Zork	D48+	PS	39.95	32.95	Space Eggs	D48M	SS	29.95	22.95
Spe	cial Sale-				Pulsar II	D48M	SS	29.95	22.95
Ultima	D48+	CP	39.95	29.95	Autobahn	D48M	SS	29.95	22.95
Coming Soon — Ultima II	- Revena	e of the	Enchant	ress	Orbitron	D48M	SS	29.95	22.95
Hi-Res Adventures:					Gamma Goblins	D48M	SS	29.95	22.95
#0-Mission Asteroid	D48+	OL	19.95	15.95	Star Cruiser	D48M	SS	24.95	18.75
#1-Mystery House	D48+	OL	24.95	18.75	Cyber Strike	D48M	SS	39.95	33.95
#2-Wizard & Princess	D48+	OL	32.95	27.95	Sneakers	D48M	SS	29.95	22.95
#3-Cranston Manor	D48+	OL	34.95	28.95	Both Barrels	D48M	SS	24.95	18.75
Apple Oids	D48M	CP	29.95	22.95	Phantom's 5	D48M	SS	29.95	22.95
Akalabeth	D48M	CP	34.95	28.95	EZ Draw 3.3	D48M	SS	49.95	39.95
Raster Blaster	D48M	BC	29.95	22.95		al Sale—			
3-D Graphics System	D48M	BC	39.95	33.95	Pool 1.5	D48M	ID	34.95	26.95
Space Album	D48M	ВС	39.95	33.95	Shuffleboard	D48M	ID -	29.95	22.95
Trilogy of Games	D48M	BC	29.95	22.95	Missile Defense	D48M	OL	29.95	22.95
Fender Bender	D48M	BC	24.95	19.95	Hires Soccer	D48M	OL	29.95	22.95
Cosmos Mission	D48M	BC	24.95	19.95	Hires Football	D48M	OL	39.95	33.95
	D4OW	ьс	24.50	13.33	Hires Cribbage	D48M	OL	24.95	18.75
Scott Adams'	D48M	ΑI	39.95	31.95	•	D48M	OL	24.95	18.75
Adventure 1, 2 & 3	D48M	Al	39.95	31.95	Sabotage	D48M	OF,	39.95	33.95
Adventure 4, 5 & 6	D48M	Al	39.95 39.95	31.95	Paddle Graphics	D48M	OL	49.95	39.95
Adventure 7, 8 & 9		AI	39.95	31.95	Tablet Graphics	D32+	BS	24.95	18.75
	cial Sale—	Al	20.05	20.05	Hyper Head-on	D32+	BS	24.95	18.75
New Adventure 10, 11 & 12	D48M		39.95	29.95	Galaxy Wars		BS	29.95	22.95
Savage Island, Parts Alien Rain	D48M	BS	24.95	20.95	Tank Command	D32+ D16I	RC	29.95 15.95	12.95
					Devil's Dungeon	C32+	BS	19.95	15.95
Alien Typhoon	D48M	BS	24.95	20.95	Golden Mountain	C32+		19.95	
D = Disk Al = Adventure International					EW = Edu-Ware	PS = F	Persona	Software	<b>;</b>
C = Cassette	AS = A	utomat	ed Simul	ations	ID = Innovative Design Software			v Comput	ing
48, etc. = Ks of RAM	BC = E	BudgeC	0		MS = Microsoft	-	Sirius Sc		
+ = Applesoft			und Softv		On-Line Systems	ST = 5	Strategio	Simulati	ons
I = Integer	CP = C	Californ	ia Pacific						
M = Machine code									
● VISA, MC add 3% (include o	card number	er and e	expiration	date).	• Money order, certified check, c	ashier's	check o	r bank wi	re

- VISA, MC add 3% (include card number and expiration date).
- Allow 3 weeks for personal check to clear.
- COD's require 10% deposit—all COD charges to be paid by customer.
- Prices subject to change without notice—all items subject to availability.
- Money order, certified check, cashier's check or bank wire deposit accepted.
- Include \$2.50 for postage and handling per software shipment (UPS).
- DC residents add 6% tax. If tax exempt, include number.

### Columbia Computer Systems

P.O. Box 40813 Washington, DC 20016

Call (202) 364-0273 any time, every day Apple and Applesoft are registered trademarks of Apple Computers, Inc.





### HIT PARADE

WELCOME to the second in a continuing series of game surveys. This article is a result of a survey of SIGAMES members during the July meeting. During the follwing months, other games will be surveyed at the SIGAMES meetings.

The groupings include adventure games, simulations, war games, arcade games, board games, and puzzle games. Each grouping (except arcade and board games) will be subgrouped into text or graphical games.

Each category or subcategory will be surveyed at the beginning of the SIGAMES meeting. The results will be presented at the next SIGAMES meeting and published in the following issue of the club newsletter.

Anyone who cannot attend the meetings and would like to contribute to the surveys should contact Al Gass (703) 371-3560 or John Alden (202) 686-1656.

New contributions will be incorporated into the appropriate survey and it will be republished as soon as possible.

Here is the scedule for conducting the surveys:

MEETING CATEGORY SURVEYED

September Simulation (all)

October Arcade

November Space games (graphic)
December Space games (text)
January Sport games (all)

February Puzzle games (all)

March Board games

April Adventure (graphic)
May War games (all)

June Adventure (text)

The following surveys have been conducted:

June Adventure (graphic)
July War games (all)
August Adventure (text)

#### CATEGORIES

The surveys are based on the following seven categories:

ACTION: The action is the series of events which form the plot or theme of any game. It is the pace of the game. It should move along rapidly, yet the player should not have to defend his or her life when entering each new room or area. The game should not grind to a halt because the player cannot locate the tool or object

### by John Alden

necessary to advance past an obstacle.

REALISM: In a fantasy game????? Absolutely!!!!! In the August issue of "Creative Computing," Robert Plamondon stated that realism "means that none of the events breaks the character's 'willing suspension of disbelief.' Players can accept magic and dragons as part of the background of the fantasy world. They cannot accept worlds that turn upside down at night, outdoor human colonies on the sun, or personal clues displayed on billboards."

RULES: Traditionally, the worst aspect of most games has been the rules. If they were complete, they were written for cryptographers. If the rules were at all understandable, they were incomplete.

BALANCE: How quickly were you killed the last time you tried an adventure game? Balance refers to the capability of the program to act as a referee and as your opponent and still present you with a fair chance to win.

STRATEGY: What is the overall game plan? Is it to get the golden apple, rescue the princess, destroy the asteroid, or escape the island? Strategy is the planning and developing of game goals.

TACTICS: Hand-to-hand combat!!! You versus the computer dragon!!! Tactics is the step-by-step process for a successful strategy.

CUMM: The cumulative score for each of the games surveyed.

LIST \$: The manufacturer's suggested list price.

The category of SRAPHICS was changed to COMPONENTS in the last survey. By popuar demand it has been deleted from the surveys.

#### RESULTS

COMPUTER CONFLICT took the number one spot on the survey. It captured all categories except ACTION and COMPONENTS. In the ACTION category the game was considered to be average; rather an unusual position for a top wargame.

The real surprise was GUNSHIP. It is a simulation of helicopter action in Vietnam and done in hi-res. We will have a review of this game in the next issue of MAP.

WARGAMES:	ACTION	REALISM	RULES	BALANCE	STRATEGY	TACTICS	CUMMs	LIST \$
COMPUTER CONFLICT	5,00	10.00	10.00	10.00	10.00	10.00	7.86	39.95
GUNSHIP	9.00	8.50	9.50	8.00	7.50	8.50	7.29	14.95
COMPUTER AIR COMB.	7.67	9.67	6.00	5.00	8.00	9.00	6.48	49.95
TANALA'S REDOUBT	8.00	7.00	7.00	7.00	8.00	8.00	6.43	29.95
COMPUTER NAPOLEONI	7.00	9.50	6.50	6.50	7.00	8.00	6.36	49.95
SHATTERED ALLIANCE	8.00	8.00	7.00	5.00	7.00	7.00	6.00	59.95
TORPEDO FIRE	7.00	7.00	6.00	7.50	6.00	7.50	5.86	59.95
COMPUTER APOCALYPA	5.00	10.00	5.00	5.00	7.00	7.00	5.57	59.95
COMPUTER AMBUSH	5.00	10.00	5.00	5.00	7.00	7.00	5.57	59.95
TANKTICS	6.00	7.00	6.00	6.00	6.00	8.00	5.57	20.00
COMPUTER BISMARCK	4.00	7.00	4.33	5.67	6.67	5.33	5.00	59.95
MIDWAY CAMPAIGN	4.33	6.67	5.33	4.00	5.00	4.67	4.29	14.95
NUCLEAR BONBER	4.50	6.50	5.00	4.50	4.50	4.50	4.21	14.95
NUKENAR	4.33	6.00	4.67	4.00	4.67	4.00	3.95	14.95
CONVOY RAIDER	3.00	6.00	5.00	3.50	4.00	3.50	3.57	14.95

### đ

### NEW CLUB ADDRESS

Please note that there is a change in the city, state and zip code of the club address. We haven't moved but the Post Office has given us a new location label. The new address is:

Washington Apple Pi P.O. Box 34511 Bethesda, MD 20817

### 'AUTOMATIC' ZIP CODE CHANGES

Speaking of zip code changes...For all members who have had a general zip code change by the Post Office, it is not necessary for you to send us a notice of that change. Dana Schwartz has programmed the APPLE to make those changes in our mailing list. However, we would like you to check your label this month and make sure that the change we have made is correct.

### PLAIN TALK ABOUT "COPY PROTECTION"

A lot has been said and written about copy protection and software piracy since Omega made Locksmith available to Apple II users earlier this year. We have been accused of encouraging illegal copying of copyrighted software. Software publishers have threatened to boycott magazines which carry our advertising, and the pros and cons of Locksmith and copy protection devices have been debated in Apple forums throughout the country. But, we at Omega haven't really told you, the Apple user, our side of the story.

Locksmith was originally developed as an intellectual exercise by an Apple user over a year ago. And we suspect that sufficient information about the Apple DOS and the way information is stored on a disk has been long available to the general public, so that ANYONE who was REALLY interested, and who wished to spend a LOT of time, could have written a program that does many of the things that Locksmith does. Similarly, there is really no "secret" to writing data base programs, adventure programs, or even spread sheet programs. The literature is there if you want to look for it. But it takes a lot of hard work to develop any software package that works in all cases, that is crashproof, that interfaces easily with a non-experienced computer user, and that is well documented. A LOT of hard work.

But even before Locksmith was available to us, we, as Apple users, recognized a definite problem with the software we were buying and using. Much of it worked well. But it was very aggravating to not be able to make a backup copy of certain "copy protected" programs. Most software pubishers didn't supply backups of their programs, and those that had any policy required signing opressive agreements or paying questionably high yearly fees for presumed, but not guaranteed, updates. Among those who did not offer back-up was one who 'sold'

us a new copy (when we returned our crashed disk). Although they advertised the importance of having their program running every day, they made us wait up to 6 weeks to get the replacement. Most vendors just ignored the problem. We, as consumers, were simply taken advantage of. In many cases we relied so much on a particular program, that it became very costly to have to wait weeks or more to replace a blown disk. Software publishers were just not responsive to the users problems caused by "copy protection".

When we first became aware of Locksmith, we investigated the state of the law, and discovered that no one knew whether the owner of a program could copy it for backup. And for quite a while we debated whether we should market Locksmith.

On December 12, 1980, a change was made to the Copyright Act which resolved these questions. It is now the law of the United States that the existence of a copyright notice on a computer program does NOT make it illegal for the legitimate owner of that program to copy it for archival purposes. Backups are now clearly legal. (Of course, when you sell your purchased program, you must destroy the backups you have made). Only after such use clearly became legal did we decide to sell Locksmith.

Now with the new copyright law, which for the first time gave software publishers clear rights that were enforceable in court, but which also gave "backup" rights to software purchasers, and with the demonstration that Locksmith could and would provide back-up for the user, we assumed that software publishers would drop their copy protection schemes and educate the public as to their rights and responsibilities. Even the use of hardware protection that gives copy-ability to the software would be acceptable. Unfortunately, their

response has been to pressure magazine publishers into refusing our advertising, and to invent new copy protection schemes.

Well, the word about Locksmith was impossible to stop. We couldn't advertise, but we have sold a gratifyingly large number of programs. As to new copy protection schemes, the new Locksmith (version 4.0) will adjust to them, and copy virtually anything protected that way. But please. For us, for yourselves, and for the entire industry, use Locksmith only for its intended legal purposes.

The new version is more than just the best copy program available. There are also four additional utilities included. A disk speed program, a degauasser, a nibble editor and a media surface analyzer are included. And we stand behind our products. Our customer service department is available (and anxious) to help with problems.

Locksmith 4.0 is available from us, or your local dealer. Visa and Mastercard users call Toll Free 1-800-835-2246. Kansas residents call 1-800-362-2421 or send \$99-95. (Registered owners of prior versions can obtain an update for only \$20. If you haven't received a letter from us, please call.)

Another Quality Product from Omega MicroWare, Inc.

(formerly Omega Software Products, Inc.) 222 So. Riverside Plaza Chicago, IL 60606 Phone 312-648-1944



©1981 Omega MicroWare, Inc. Apple is a registered trademark of Apple Computer, Inc.

# HIRES BINARY MOSAICS (for those who don't have graphics printers) by Howard W. Mitchell

Many thanks for printing the "Mad-Rabbit" presentation of the Binary Mosaics idea. I was pleased, not only with what I produced, but also with your acceptance and printing quality.

The idea is remarkably applicable to other-similar media (other than printing - e.g. Needlepoint). I am including an example.

Also included is a HIRES Mosaics program - given that many don't have a graphics printer (yet).

Even though I stumbled upon the concept through using sophisticated equipment, I find that it is easy-as-Pi to develop and reveal a Mosaic - one doesn't have to have even heard of computers! A sheet of coarse-grid graph paper, the numerical order of the letters of the alphabet, and the ability to add and subtract numbers from 1 to 26 is about all that is needed.

" Headlepoint Himbin;"

FOR THE LETTERS IN 'WASHINGTON APPLE PI',
YOU MIGHT CARRY OUT THE FOLLOWING THINKING:

IN COLUMN ONE IS THE LETTER W (THAT'S THE TWENTY-THIRD LETTER IN THE ALPHABET). THAT'S SIXTEEN PLUS FOUR PLUS TWO PLUS ONE. (YOU'D MARK THE FIFTH, THIRD, SECOND, AND FIRST ROWS.)

IN COLUMN TWO IS THE LETTER A (THAT'S THE FIRST LETTER IN THE ALPHABET). THAT'S ONE.

(YOU'D MARK THE FIRST ROW.)

IN COLUMN THREE IS THE LETTER  $\underline{S}$  (THAT'S THE NINETEENTH LETTER IN THE ALPHABET), THAT'S SIXTEEN PLUS TWO PLUS ONE. (YOU'D MARK THE FIFTH, SECOND, AND FIRST ROWS.)

IN COLUMN FOUR IS THE LETTER H (THAT'S THE EIGHTH LETTER IN THE ALPHABET). THAT'S EIGHT.

(YOU'D MARK THE FOURTH ROW.)

IN COLUMN FIVE IS THE LETTER  $\underline{\mathbf{r}}$  (THAT'S THE NINTH LETTER IN THE ALPHABET). THAT'S EIGHT PLUS ONE. (YOU'D MARK THE FOURTH, AND FIRST ROWS.)

IN COLUMN SIX IS THE LETTER N (THAT'S THE FOURTEENTH LETTER IN THE ALPHABET). THAT'S EIGHT PLUS FOUR PLUS TWO. (YOU'D MARK THE FOURTH, THIRD, AND SECOND ROWS.)

IN COLUMN SEVEN IS THE LETTER  $oldsymbol{G}$  (THAT'S THE SEVENTH LETTER IN THE ALPHABET). THAT'S FOUR PLUS TWO PLUS ONE. (YOU'D MARK THE THIRD, SECOND, AND FIRST ROWS.)

IN COLUMN EIGHT IS THE LETTER  $\underline{T}$  (THAT'S THE TWENTIETH LETTER IN THE ALPHABET). THAT'S SIXTEEN PLUS FOUR. (YOU'D MARK THE FIFTH, AND THIRD ROWS.)

IN COLUMN NINE IS THE LETTER  $\underline{\mathbf{O}}$  (THAT'S THE FIFTEENTH LETTER IN THE ALPHABET). THAT'S EIGHT PLUS FOUR PLUS TWO PLUS ONE. (YOU'D MARK THE FOURTH, THIRD, SECOND, AND FIRST ROWS.)

IN COLUMN TEN IS THE LETTER MY (THAT'S THE FOURTEENTH LETTER IN THE ALPHABET). THAT'S EIGHT PLUS FOUR PLUS TWO. (YOU'D MARK THE FOURTH, THIRD, AND SECOND ROWS.)

THERE'S NO LETTER IN COLUMN ELEVEN, SO THAT COLUMN WILL REMAIN BLANK.

IN COLUMN TWELVE IS THE LETTER  $\triangle$  (THAT'S THE FIRST LETTER IN THE ALPHAGET). THAT'S ONE.

(YOU'D MARK THE FIRST ROW.)

IN COLUMN THIRTEEN IS THE LETTER (THAT'S THE SIXTEENTH LETTER IN THE ALPHABET).
THAT'S SIXTEEN.
(YOU'D MARK THE FIFTH ROW.)

IN COLUMN FOURTEEN IS THE LETTER P (THAT'S THE SIXTEENTH LETTER IN THE ALPHABET).
THAT'S SIXTEEN.
(YOU'D MARK THE FIFTH ROW.)

IN COLUMN FIFTEEN IS THE LETTER <u>L</u> (THAT'S THE TWELFTH LETTER IN THE ALPHABET). THAT'S EIGHT PLUS FOUR. (YOU'D MARK THE FOURTH, AND THIRD ROWS.)

IN COLUMN SIXTEEN IS THE LETTER  $\mathbf{E}$  (THAT'S THE FIFTH LETTER IN THE ALPHABET). THAT'S FOUR PLUS ONE. (YOU'D MARK THE THIRD, AND FIRST ROWS.)

THERE'S NO LETTER IN COLUMN SEVENTEEN, SO THAT COLUMN WILL REMAIN BLANK.

IN COLUMN EIGHTEEN IS THE LETTER  $\underline{F}$  (THAT'S THE SIXTEENTH LETTER IN THE ALPHABET). THAT'S SIXTEEN. (YOU'D MARK THE FIFTH ROW.)

IN COLUMN NINETEEN IS THE LETTER  $\underline{\mathbf{I}}$  (THAT'S THE NINTH LETTER IN THE ALPHABET). THAT'S EIGHT PLUS ONE. (YOU'D MARK THE FOURTH, AND FIRST ROWS.)

\*\*\* NOTE: \*\*\* AT THIS POINT, YOU'RE READY FOR THE NEXT STEP: MIRROR-IMAGING!

#### \*\*\* MAGNIFIED BINARY PATTERNS \*\*\*

#### \*\*\* 'WASHINGTON AFPLE PI' \*\*\*

	W	!A	!5	!H	<u>!</u> I	!N	!G	!1	'![	D!	N!	!	!A	!P	!P	!L	! I	!!	!	P!	I	!I	!P	ļ	E	!L	!P	įP	!A	ļ	!N	!0	! <b>T</b>	!G	١N	!I	!H	!S	!A	i W
5)	×	Ĺ	ĪŦ	Ţ-	Ţ	İ.	Ţ	ŢX	Ţ	Ţ	_		Γ_	¥	ŢĶ	Ţ	Ţ	Ţ	Ţ	¥!	_	ŗ	¥	Γ-	Γ_	Ţ_	×	Į¥	Ţ-	ŗ-	Ţ	Ţ	Ī	Ţ	Ţ	!-	Ţ	×	Ţ	ļ¥
<b>4</b> 7	İ	Ţ	Ţ	Ţ*	Ţ¥	Ţχ	Ţ	Ţ	Ţ	¥Τ	¥		ļ	Ţ-:	Ţ	Ţ¥	Ţ	Ţ	Ţ		¥	×	Ţ-	<u> </u>	<u> </u>	×	Ţ	Ţ-	Ţ-	Ţ	×	Ŧ	Ţ-	Ţ	×	Įχ	Ŧ	Ţ	Ţ	7-
17	Ţ¥	ŗ-	ŢŦ	Ţ	Ţ	ŢΧ	×	Ţ	Ţ	χŢ	¥	-	Γ-	_	ŗ	Ţ¥	Ţ	FŢ	Ţ	_	_	Γ-	ŗ-	-	Ŧ	¥	Ī	ŗ-	Ť	Ť-	İΧ	İ¥	Ţ¥	ŢĶ	ļ¥.	ŗ	Ť-	Ť	†-	Ţ¥
2)	İ₩	Ţ	7 <b>X</b>	Ţ	Ţ	77	ŢŢ	Ţ	Ţ	Ţ	¥,		i	<u> </u>	ŢŢ.	Ţ	Ţ	Ţ	Ţ			!	<u> </u>	!	Ţ-	!	Ţ	!	Ţ	<u> </u>	Ţ¥	Ţ¥	Ţ	ŢĶ	Ţ¥	Ţ	Ţ-	X	1	Ţ¥
[7	×	Ţ¥	Ţ¥	Ţ	Ţ¥	Ţ	ŢX	Ţ	Ţ	¥Ţ	_		×	ŗ-	Ţ	Ţ	Ţį	FŢ	Ţ	_	¥	Ţ¥	Γ-	_	¥	Γ-	Γ_	Ţ-	Ţ¥	Ţ	Ţ	Ti	ŢŦ	Ţ¥	Ţ	Ţ¥	Г	Ţ¥	١×	Ţ
[]	Ţ¥	ļ¥	Į¥	Ţ	Ţ¥	Ţ	Ţij	Ţ	Ţ	χŢ	-1		¥	Ĭ	Ţ	Ţ	Ţį	Ħ	7		¥	K	Ţ-	7	¥	Ţ	1	Ţ	×	Ţ	T	ī×	T	×	Ţ	×	Ţ	¥	×	TX
27	ŢΧ	ŗ-	Ţ¥	Ţ	Ţ	ŢX	Ť	Ţ	Ť	ΚŢ	¥		_	r-	Ť	Ť٦	Ť	Ť	Ť	-		Ť-	<u>-</u>	<b>-</b>	<u> </u>	Ť-	İ۳	İ	Ť-	Ť-	ŤĶ	Ť¥	Ť٣	Ť¥	Ť₩	Ť	Ť	İ¥	Ť-	ŤĦ
3)	Ĭ¥.	Ţ-	Ţ.	Ţ	Ţ	ŢX	Ţ	77	Ţ	χŤ	¥		<u> </u>	Ī	Ţ	Ţ	17	Ħ	7	-		Ĺ.	<u> </u>	<u> </u>	¥	×	j-	Ţ	Ť	Ť-	İ¥	Ī	Ī¥	ļ¥	X	Ī	Ţ	Ţ	Ť	Ţ
17	ŗ-	Ţ	Ţ-	Ţ¥	Ţ*	×	Ţ	Ţ	Ť	¥Ţ	¥		<u> </u>	Γ-	Ť	TX	T	Ť	Ť	-	¥	Ī	Ť		Ť-	¥	Ť-	Ť-	Ť	Ť	Ť	Ť¥	Ť	Ť	X	Ť¥	1×	Ť-	Ť	Ť
"	ļ¥	Ţ"	Ī¥	Ţ-	Ţ	Ţ	Ţ	Ţ	Ţ.	Ţ			!	×	Ī¥	Ţ	Ţ	Ţ	Ţ	¥1	_	Ţ-	¥	Ţ	<u> </u>	Ţ-	¥	¥	Ţ	Ť-	Ť	Ť	1×	Ţ	Ţ	Ţ	Ţ-	1×	Ţ	Ţ×
	ŗ	ŗ-	Ţ	Ţ	Ţ	Ţ	ŗ	Ţ	Ť	Ť	T	1	T	T	1	İΙ	Ţ	Ť	Ţİ	T	T	7	7	7	7	7	72	7	17	17	7	13	İ3	İJ	13	13	ÌЗ	13	13	įз
	!1	!2	13	14	15	16	!7	18	H	91	0	1	2	ĺŜ	14	İŠ	16	,1	7۱	Ã	9	١Õ	11	17	13	14	ıŝ.	16	17	١Ã	١ō	١ō	11	12	13	14	15	۱Ã		18

	50	REM **********				
		<pre>* "BINARY MOSAICS" *</pre>	210	IF BACK > 0 THEN 280: REM :	420	X = EXCESS + SCAN * 2:Y = LEV
70		**		INITIALIZATION HAS BEEN COM-		EL * 2
AGE		* PROGRAM FOR GENERATING & *		PLETED, SO SKIP THAT STEP.	430	HPLOT X,Y TO X + 1,Y TO X +
		* DISPLAYING UNIQUE HIRES *				1,Y + 1 TO X,Y + 1
3		* PATTERNS - DERIVED FROM *	220	PRINT : HTAB 12: PRINT "- IN	440	NEXT SCAN, LEVEL
		* WORDS, NAMES, & PHRASES. *		ITIALIZING -"	450	REM *************
		****************	230	FOR A = 0 TO 1: FOR B = 0 TO		* PLOT A CENTERED, SINGLE *
				1: FOR C = 0 TO 1: FOR D = 0		* ROW OF 1X MOSAICS. *
	60	LOMEM: 4 * 16 ^ 3: REM :		TO 1: FOR E = 0 TO 1		****************
		PROTECT HIRES SCREEN.	240	SUM = A * 16 + B * 8 + C * 4 +		
۶	100	* PATTERNS - DERIVED FROM *  * WORDS, NAMES, & PHRASES. *  *******************  LOMEM: 4 * 16 ^ 3: REM :  PROTECT HIRES SCREEN.  TEXT : HOME  HTAB 3  PRINT "*** HIRES BINARY MOSA IC PATTERNS ***		D * 2 + E	460	PTNSZ = 150 / L + .5
ASHINGTON	110	HTAB 3	250	BI(SUM,1) = A:BI(SUM,2) = B:B	470	DOTS = PTNSX * L
Z I	120	PRINI "*** HIRES BINARY MOSA		$I(SUM_{7}3) = C*BI(SUM_{7}4) = D*B$	480	EXCESSX = (280 - DUIS) / 2
ä		IC PATTERNS ***		I(SUM,5) = E FOR BACK = 6 TO 10:BI(SUM,BA	490	FUR LEVEL = 1 IU 10:Y = LEVE
ž		": PRINT	260	FOR BACK = 6 TO 10:BI(SUM, BA		L + 40
۵ ≺	17/	DOTAL II THE DOGGOAM HELL O		CK) = BI(SUM,11 - BACK): NEXT	500	X = EXCESS%
PL.	120	PRINT " THIS PROGRAM WILL G	070	BAUK	210	FOR REP = 1 TO PTNS%
***		ENERATE SYMMETRICALMOSAIC PA TTERNS FROM WORDS AND PHRASE	2/0	NEXI E9U9U9B9A	520	FUR SUAN = 1 JU L
H		S.": PRINT	280	L = LEN (FH*)	230	X = X + T = UCOFOR = DIMMINEL
	140	PRINT " / THE NUMBERTON HALL	700	BACK NEXT E,D,C,B,A L = LEN (PH\$) FOR N = 1 TO L REF = ASC (MID\$ (PH\$,N)) -		" " TOURN FLEVEL / A 3. HELDI AFI
	1 10	FS OF THE LETTERS IN MORNS	300	64: IF REF ( 0 THEN REF = 0	540	NEYT GCAN. DEPRY = Y + 1  NEYT
0		ES OF THE LETTERS IN WORDS AND PHRASES ARE EXPRESSED AS	310	REF(N) = REF		FUEL
H		RINARY DOT PATTERNS - FXT	320	NEXT N	545	LEVEL  REM ************************************
ROT		ENDED BY MIR- ROR TMAGES TO	330	REM *************	U7W	* PLOT 5 CENTERED ROWS OF *
Ħ		FORM MOSAICS.)": PRINT	G W G	* AT THIS POINT, WE HAVE *		* PLOT 5 CENTERED ROWS OF *  * 1X MOSAICS. *
•	150	PRINT " A SINGLE, DOUBLE-SI		* BINARY NUMBERS AND THEIR *		********
8 1		BINARY DOT PATTERNS - EXT ENDED BY MIR- ROR IMAGES TO FORM MOSAICS.)": PRINT PRINT " A SINGLE, DOUBLE-SI ZE MOSAIC WILL BE PRINTED F IRST, FOLLOWED BY SEVERAL RO		* MIRROR-IMAGES IN THE AR- *		
		IRST, FOLLOWED BY SEVERAL RO		* RAY BIN(0-31,1-10), AND *	550	FOR LINE = 1 TO 5
		MO DE SEVEKUE ONTI-PIYE WORD		* PHRASE-DERIVED SUBSCRIPTS* * IN "REFERENCE" ARRAY. *	560	Y = LINE * 10 + 60
		ICS." PRINT : PRINT		* IN "REFERENCE" ARRAY. *	570	FOR LEVEL = 1 TO 10
	<b>16</b> 0	FRINI = FRINI		**********************	280	X = EXCESS%
	170	INPUT " TYPE IN THE DESIRED			590	FOR REP = 1 TO PTNS%
		WORD OR PHRASE:	340	HOME : HGR	600	FOR SCAN = 1 TO L
	11 % F	INPUT " TYPE IN THE DESIRED WORD OR PHRASE: 'HRASE\$	350	VTAB 21: PRINT "BINARY MOSAI	610	X = X + 1
		IF PH\$ = "" THEN PRINT : PRINT		CS DERIVED FROM:": PRINT : PRI	620	HCOLOR= BINARY(REF(SCAN), LEV
	180	IF PH\$ = "" THEN PRINT : PRINT		"(") LEFT\$ (PH\$,L / 2);"'" VTAB 1	/ TV A	EL) X 3
	455	" (PROGRAM ENDED)": END	360	VIAB 1		
		DIM BINARY(31,10), REF(280)	3/0	REM ***************		NEXT SCAN, REP
	200	L = LEN (PH\$): FOR N = L TO		* PLOT A CENTERED 2X PAT'N.*		Y = Y + 1 NEXT LEVEL:LINE
		1 STEP - 1:PH\$ = PH\$ + MID\$ (PH\$,N,1): NEXT N		**********	660	GDSUB 700: REM : SAVE HIRES
	205		700	TVCTCC - /170 - 1 )	007	PICTURE?
		REM ************************************		EXCESS = (139 - L) FOR LEVEL = 1 TO 10	470	HOME : VTAB 21: INPUT "NEXT
conta		* PHRASE IS MIRROR-IMAGED *		FOR SCAN = 1 TO L	u/ v	WORD OR PHRASE ?
Ę	+	* (I.E. THE WORD "WATER" *		HCOLOR= BINARY(REF(SCAN),LEV		process, 1973 t 111511111111111 i
•	L	* BECOMES "WATERRETAW"). *	747	EL) * 3		
		******				
				`		

>--> "JPHRASE\$

\*\*\* MAGNIFIED BINARY PATTERNS \*\*\*

680 IF PH\$ = "" THEN END 690 GOTO 200

700 尺巨門 米米米米米米米米米米米米米米米米米米米米米米米米米 SAVE HIRES PICTURE.

\*\*\*\*\*\*\*\*\*\*\*\*\*\*

PRINT CHR\$ (7) 705

710 HOME : VTAB 21: PRINT "WOULD YOU LIKE TO SAVE THIS MOSAI C ON DISK (Y/N) ? "F: GET

ANS\$: PRINT

IF ANS\$ ( ) "Y" THEN 750 720

725 FILE\$ = "BIN.MOSAIC-/" + LEFT\$ (PHRASE\*,L / 2) + "'":D\$ = CHR\$ (4)

HOME : VTAB 22: FLASH : PRINT 730 "SAVING "FIS: NORMAL

PRINT D\$;"BSAVE ";FI\$;",A\$20 735 00yL\$2000"

750 RETURN

26000 REM \*\*\*\*\*\*\*\*\*\*\*\*\*\*\* \*

> × HOWIE MITCHELL \* 408 JACKSON AVE.

LEXINGTON, VA. 24450

AUGUST, 1981

\*\*\*\*\*\*\*\*\*\*\*\*

\*\*\* 'WASHINGTON APPLE PI' \*\*\*



\*\*\* 'APPLE II COMPUTER' \*\*\*



\*\*\* 'BINARY MOSAIC PATTERNS' \*\*\*

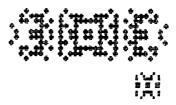



\*\*\* 'ENTHUSIASM' \*\*\*



BINARY MOSAIC - FROM THE WORD MAGNETOSPHERE

\*\*\* 'BALTIMORE ORIOLE' \*\*\*





('MAPLE')

OCTOBER 1981

### NAMELIST INPUT IN APPLESOFT

### by Charles K. Mesztenyi

#### INTRODUCTION

Many useful programs require a lot of input from the user specifying certain parameters such as hardware configurations, problem related data, etc., some or all of which can be preset by default values. In these cases, the user should only need to specify these values if they differ from the preset ones. In a Fortran type of language, input statements using the name declared in NAMELIST statements allow the user to input actual data values only to those variables which he wishes to change. Briefly, the declaration statement has the (approximate) form:

NAMELIST S(V1, V2,..., VN)

where S is the name of the namelist and V1,V2,...,VN are variable names. A subsequent input statement

INPUT S

requires an input line in the form of simple assignment statements separated by commas (or other separator), e.g.

V1=2.5.V3=-10

where not all variables, V1, V2,..., VN need to be present.

#### APPLESOFT IMPLEMENTATION

To implement such a feature in Applesoft is much easier than in Fortran, since there is no need for any declaration statement. It is necessary in Fortran to carry over the symbol table part associated with the variable names V1,V2,...,VN and their corresponding storage locations. Basic, being an interpretive language, carries the names of the variables with their values during run time; thus this association is readily available.

The INPUT part of this feature is also simple but, unfortunalely, it has a flaw. This procedure consists of placing an END statement in place of the INPUT statement. When an END statement is encountered during run time (in deferred mode), the during run time (in deferred mode), the Applesoft interpreter turns into immediate mode with a display of the prompt "]" and flashing cursor. At this point, one can type in all the necessary assign statements separated by colons or in separate lines. In fact, any statement allowed in immediate mode can be given as "input". Finally, typing CONT returns the control to the stored program following the END statement. This procedure is so simple (no extra program is needed) that one hates to find a flaw in it.

The problem occurs when the statements typed in immediate mode as input have an error. The appropriate error message is given and proper statements may be typed in again, but when CONT is typed one receives the message that it cannot continue. That is, Applesoft forgets where it came from when an error occurs and any ONERR GOTO statement in the stored program loses its effect. The only remedy is to restart the program. Thus the above simple implementation of selective input requires very careful typing by the user.

The following 54 bytes-long interface program corrects this flaw in Applesoft. It is completely relocatable and it mainly uses subroutines, available in Applesoft, which were previously published by J. Crossley in the March/April 1980 issue of Apple Orchard. The two unpublished entry points are TOKENS and ERROR. Of these, TOKENS needs some extra comments. As mentioned in the Applesoft manual, some these, TOKENS needs some extra comments. As mentioned in the Applesoft manual, some of the characters and keywords are replaced with tokens (page 121). This replacement occurs in the input buffer (\$200-\$2FF). One may consider this as a compilation, i.e. the stored program is not in the form as typed. Thus Applesoft Basic is not a pure interpretive language. The TOKENS entry works as a compiler which may be used in other contexts. E.g., one can read statements as strings, remove the high-order bits, place a zero at the end of it (these operations are done in the of it (these operations are done in the INLIN routine); then "compile" it with the TOKENS routine after setting the text-pointer (\$B8,\$B9) to its first character. One can also execute it through the NEWSTATEMENT entry in Applesoft, but this entry is not a subroutine entry and thus it does not return. it does not return.

NAMELIST INPUT INTERFACE FOR APPLESOFT CHARLES K. MESZTENYI JULY 1981.

\*\*\*\*\*\*\*\*\*\*\*\*

THE PROGRAM MAY BE RELOCATED BY CHANGING THE OLD ADDRESS.

FROM APPLESOFT PROGRAM:

(AFTER ONERR GOTO IS SET)

CALL XXXX

WHERE XXXX IS THE DECIMAL EQUIVALENT

WHERE XXXX IS THE DECIMAL EQUIVALENT
OF ORG ADDRESS.
THE INPUT IS REQUESTED BY SHOWING
FLASHING CURSOR. THE INPUT LINE (UP
TO 255 CHARACTERS) SHOULD BE SIMPLE
ASSIGN STATEMENTS, VARIABLE=EXPRES.,
SEPARATED BY COLONS (:). IN CASE OF
TYPING ERROR (SYNTACTIC ERROR) THE
PROGRAM RETURNS TO THE STATEMENT
LINE SPECIFIED BY ONERR STATEMENT IN
THE APPLESOFT PROGRAM.

\*\*\*\*\*\*\*\*\*\*\*\*\*\*\*\*\*

INLIN EQU \$D52C TOKENS EQU \$D559 CHRGET EQU \$00B1 CHRGOT EQU \$00B7 LET EQU \$DA46

contd.

¥

ER	JMP	ERROR	ZERO, THUS RETURN EXIT THROUGH ERROR
	LDA STA TXA	\$B8 SV2 \$B9 ER	RECALL LAST CHAR. IF NON-ZERO THEN ERROR
END	JSR CMP BEQ TAX LDA	LET CHRGOT #\$3A LOOP	EXECUTE ASSIGN STATEMENT GET NEXT CHARACTER IS IT ":"? YES, TAKE NEXT ASSIGN ST. SAVE LAST CHAR. RESTORE TEXTPOINTER
LOOP	LDA JSR STX STY JSR BEQ JSR JSR	\$B8 SV1 \$B9 SV2 INLIN \$B8 CHRGET END TOKENS CHRGET	ZERO = EMPTY TOKENIZE INPUT LINE POSITION TEXTPOINTER
ERROR SV1 SV2	EQU EQU EQU ORG	\$DEC9 \$FE \$FF \$6000	

## Hexadecimal Listing:

\$6000: A5 B8 20 2C 85 D5 B9 85 84 B9 FE A5 86 B8 20 20 50 60 86 84 B9 20 B1 00 F0 10 20 59 D5 20 B1 00 20 46 DA 20 B7 00 C9 3A F0 F3 AA A5 FE 85 B8 A5 FF 85 B9 8A D0 01 60 4C C9 DE

# Applesoft Testing Program:

10 REM ASSUMES THAT 48 BYTES INTERFACE PROGRAM IS LOADED AT \$6000=24576.
A, B AND C\$ ARE THE VARIABLES WHOSE VALUES MAY BE CHANGED.

20 LOMEM: 25624

20 LOMEM: 25024
30 A=1:B=1:C\$="FIRST": REM PRESET VALUES
40 PRINT "THE PARAMETERS A, B AND C\$ ARE":
PRINT A,B,C\$:
PRINT "TYPE IN ASSIGN STATEMENTS FOR
THOSE TO BE CHANGED THEN CR"

50 ONERR GOTO 80
60 CALL 24576:POKE 216,0:
PRINT "INPUT LINE ACCEPTED, A,B,C\$=":

PRINT A,B,C\$:
INPUT "CONTINUE (Y) OR NOT (N): ";D\$:
IF D\$="Y" THEN GOTO 40

70 END

80 PRINT "INPUT LINE MISTYPED, PLEASE TYPE IT AGAIN": GOTO 60

Warning: Also not listed in the Applesoft manual, when an ONERR GOTO nnnn statement is executed, the Applesoft interpreter skips the rest of the line. Thus one should always have ONERR GOTO STATEMENTS as the last statement on its labeled line. The interpreter at the locations \$F2E3 contains JSR \$D9A6 instead of JSR \$D9A3, which would cause a skip to next statement. which would cause a skip to next statement separator (:). It may happen that this location is used in other contexts also, but in any case the manual should contain the warning,

#### ADVERTISING RATES

The following table shows our current advertising rates. Our newsletter distribution is about 1350 copies, with approximately 200 of these going around the country. If you would like to advertise please send camera ready ad copy (half tones are permitted, no bleeds) by the 10th of the month to:

Washington Apple Pi Attention: Editor P.O. Box 34511 Bethesda, MD 20817

#### RATES

	FULL PAGE	HALF PAGE	QTR PAGE	8TH PAGE
Single issue (or split series)	\$ 40	\$ 25	<b>\$ 15</b>	\$ 8
<pre>3-months series (or more)</pre>	35	20	10	5
Full-year contract	30	15	10	5

#### ORDERIDENT

# A Multiple Entry Key to Orders of Insects

Is an interactive computer program to help students identify insects and stimulate interest in insect biology.

Can identify any North American insect to one of the twenty six orders in the Class Insecta.

Will lead the student step-by-step through a series of questions until an identification is obtained.

Permits repeated attempts, if needed, with no more than a 'yes/no' response required.

is completely self-prompting with easy to understand instructions at key points.

Has full documentation including a sample run.

Was developed by a professional entomologist for the APPLE II and APPLE II PLUS computers.

Does not require a printer.

INTRODUCTORY OFFER: \$44.95 on diskette or cassette.

U.S. shipments add \$1.50 for shipping and handling. Outside U.S. add \$2.50 for shipping and handling. Virginia residents add 4% sales tax.

Modules under development to identify insects to Family

# EDUCATIONAL COMPUTING

3144 Valentino Court Oakton, Virginia 22124

# WRITE PROTECT SWITCH

# by Kevin Duffy

Have you ever wished you had the capability to override the write protect switch on your disk drive? Persons that are in the habit of using the backs of their disks to store programs would find this particularly desirable. Well, here is a litle inexpensive hardware modification that anyone able to solder can implement. The finished product will be a little switch and LED on the front of your disk drive that will override the write protect. When the light is on, the write protect is off. This will enable you to write to the back of a disk without punching a hole. You will also be freed of removing the write protect tapes. Just make sure the LED is off to prevent accidental writing and erasing of data on protected disks.

You will need the following items to make the modification: LED, double pole double throw switch, 1/4 watt 180 Hz. resistor, approximately 36 inches of wire, solder, and a soldering iron.

This hardware modification was not my own, but I have implemented it on my own disk drive and it works great.

The first thing you must do is remove your disk drive cover, which will void your warranty. You will see the analog II board on the top. Remove the cable which connects the computer to the disk drive. Upon removing this, you will now be able

to see the numbering on the 20 pin flat cable male connector. Solder one 8-inch wire to pin 7 and one 8-inch wire to pin 7 and one 8-inch wire to pin 11. Next you must drill two small holes on the front of the disk drive above the "in- use" LED and above the disk slot. Place the LED and the double pole double throw switch in the two holes. Run the two wires toward the front. After cutting to length, solder the number 11 wire to a middle connection on the newly installed switch. Solder the number 7 wire to the short pin of the LED. Solder the 1/4 watt 180 Hz. resistor to the long pin of the LED (either end). Solder the other end to an end connection on the same side of the switch as the number eleven wire. Directly opposite the two connections on the middle and end connections. Run these two wires over top of the analog board toward the back of the drive. Run the wires along the bottom toward the write protect switch on the front bottom of the left side of the drive. If you are having trouble locating this switch, place a blank disk in the drive and the switch arm will poke up through the write protect hole. After cutting to length, solder the end wire to the frontmost pin on the bottom of the write protect switch, and solder the middle wire to the pin nearer to the back of the drive. Before you try the operation make sure your resulting job matches the schematic.

働

# DISK II ANALOG BOARD 20 pin flat cable male connector \_\_\_ 11 switch LED pin # d D in-use LED O write disk][ protect switch located here LED -> [ R1=1/4W, 180 Hz double pole write double throw protect switch switch in disk drive

# PREVENTING ACCIDENTAL RESET

# by Boris Levine

For those who may have just come on the APPLE scene...There has been a flurry of discussions in the computer magazines on the subject of accidental "RESET"s, what they do and how they should be prevented. This is a summary of several recent articles on "Preventing Accidental RESET", PAR (meet another acronym).

Let's start at the end, that is, Prevention. Recent APPLEs provide a RESET change, described in a bulletin called "The Apple Encoder Board" dated 1980 (Ref. 1). A switch under the keyboard "The Apple Encoder Board" dated 1980 (Ref. 1). A switch under the keyboard permits using RESET direct, or alternatively, with CTRL followed by RESET. This two-stage action is to minimize the effects of mis-typing. In order to determine if you have this switch, take the cover off your APPLE and look underneath, roughly between keyboard keys 6 and 7. If you have a small slide switch there, you've got a built-in solution. With the switch to the right, under key 7, RESET operates direct; with the slide to the left, under key 6, the RESET function requires CTRL-RESET.

In "Apple Cart", Chuck Carpenter (Ref. 2) describes two solutions which in effect make it harder to casually press RESET. One is a small paper collar around the RESET key; another is the use of an "O" ring to make it harder to push the key down. The "O" ring suggested is a National AS-108. Still another solution is the use of a disk of closed-cell foam, also making it harder to push the key down unintentionally. unintentionally.

Some of the word processor producers, the Easywriter folks for one, suggest something similar, like a small rubber washer.

There are also several hardware There are also several hardware approaches, ranging from mechanical latches to electronic circuit boards. "Softalk" (Ref. 3) has an ad for "Reset Guard", a lever which, apparently flips over the key and obstructs accidental strikes. A make-it-yourself plug-in electronic circuit is described in "On Guard" (Ref. 4). Also, I've seen at least one ad for a commercial board that does the same thing. thing.

Now, why the fuss?

Why?...Because RESET stops your program - that's why! And depending on your equipment configuration and what you were doing, you may get put back into Basic or the Monitor program. If you happen to be in Apple Writer you get the Editor menu, etc. If RESET was accidental, none of this is what you wanted.

And just how devastating is this accident. Again, that depends on your APPLE and what you were doing when you RESET. In some cases you can recover quickly and suffer only a short delay or slight irritation.

If you have Autostart ROM and no DOS, RESET puts you into Basic and you can recover your program with CTRL-C.

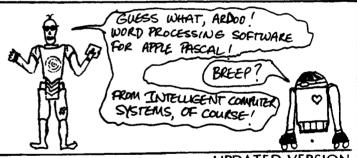
But it can be worse. For example, in Apple Writer with Autostart ROM, you may destroy some of the contents of memory. Apple Writer recommends that before you resume editing, check the memory and save it if it is intact (Ref. 5). For full details, see the manual for your particular APPLE configuration.

So, for the purposes of this article, let's stay with the prevention of accidental RESETs.

#### References:

- Bulletin, "Apple Encoder Board", Apple Part #030-0096-00, 1980.
   Creative Computing, July 1980, pages 150 and 151.
   Softalk, June 1981, page 9.
   Microcomputing, June 1981, page 122.
   Apple Writer Text Editing System, page 31.

(Ed. Note: See Mark Crosby's fix in his "Questions" column elsewhere in this issue. This may help under certain circumstances.)



### MS.SPELLER II

# UPDATED VERSION

# SPELLING CORRECTION&PROOFREADING

FINDS AND SUBSTITUTES CORRECT SPELLINGS 60,000 word main dictionary - CREATES personal dictionaries - BUILDS BADSPELLINGS DICTIONARY from user errors - Automatic and user-interactive FOR MULTI-DRIVE SYSTEMS SMALLER DICTIONARY AVAILABLE FOR

SINGLE DRIVE SYSTEMS

INCLUDES FREE TEXTFORMATTER

flows paragraphs, right-justifies, numbers pages, processes Pascal source listings, letters, documents, etc.

SYSTEM REQUIREMENTS: LANGUAGE SYSTEM (65K) SYSTEM PRICE: \$ 75.00 plus \$ 2.50 shipping

SPECIFY NUMBER OF DISK DRIVES

1-year software warranty



Intelligent Computer Systems Corporation Va. residents add 4% sales tax

722 South 24th Street • Arlington, Va. 22202 • (703) 684 - 7389

# WRITING BUSINESS LETTERS WITH PASCAL by Herb Klonsner

What if you want to use your computer for writing business letters? There is no easy way to do this using Basic since in the Basic mode, every line that is entered is interpreted as a command. The only way to accomplish text entry under Basic is to run a program that accepts the input as text for a letter instead of as Basic commands. There are many text processing programs on the market that accept text and produce letters or documents. However, for anyone who has the Pascal Language System, there is another method that can be used.

The Pascal editor is one of the software modes that comes with the Language System. It provides a complete environment for entering and editing text. The text can be anything from the source code needed for a Pascal program to the text for a business letter. This article was entered and edited using the Pascal editor. While in a text entry mode in the editor, one can power type without looking at the screen. As the text approaches the end of the line, if a word will not fit on the end of the line, the editor automatically moves the entire word down to the next line. The typist need never look at the screen. The editor handles the end-of-line word movement so fast that there is no interruption in typing.

The user also has the option of setting his right and left margins, and the number of columns to indent his paragraphs. I have an 80 column board (Smarterm) so I set my margins to 0 and 79 to see an entire page of output.

In summary, if you have the Language system, you have the perfect tool for writing letters. Now, if you write business letters frequently enough to merit setting aside one diskette specifically for that, read on. You can set up one diskette that, when booted, will automatically bring up a skeleton form letter. This saves you the repetitive task of setting up your return address, salutation, and the closing. It can also preset the margins and paragraph indentation setting for your letters.

In order to have a form letter skeleton appear on your screen automatically upon turning on your Apple, you will need to have the latest version (1.1) of Pascal. It allows Exec files, which will be needed to enter the editor without first coming to the command line. Before getting into the Exec file, let's look at the files that are needed to produce a "business letter" diskette. A "business letter" diskette can be built by initializing a new diskette, transferring the files that were needed from the APPLE1 Pascal diskette, and adding three additional files.

The files on the diskette are:

```
SYSTEM.APPLE - from APPLE1
SYSTEM.PASCAL - from APPLE1
SYSTEM.MISCINFO - from APPLE1
SYSTEM.EDITOR - from APPLE1
SYSTEM.FILER - from APPLE1
SYSTEM.LIBRARY - from APPLE1
SYSTEM.STARTUP - a compile of STARTUP.TEXT (see below)
STRT_EDIT.TEXT - Exec file to automatically invoke the editor
SYSTEM.WRK.TEXT - skeleton business letter
```

SYSTEM.STARTUP is the "turnkey" file that executes after initially turning on your computer. The purpose of the file is to automatically invoke

an Exec file to initiate the editor. SYSTEM.STARTUP is the code file for the program shown below:

PROGRAM STARTUP; USES CHAINSTUFF; (\*NEEDED FOR STARTING AN EXEC FILE\*)

BEGIN

WRITE(CHR(20),'CO'); (\*This is only needed if you have a SMARTERM \*)

(\*80 column board. It sets the cursor to a \*)

(\*fast blinking mode for easier editing. This\*)

(\*is the normal Pascal mode without this board\*)

SETCHAIN('EXEC/#4:STRT\_EDIT'); (\*Execute an Exec file to initiate \*)

(\*the editor \*)

END;

It starts the Exec file called STRT\_EDIT. That file contains the same commands one would have used to go from the initial Pascal command level into the editor. That is, it contains the "E" that you would have typed in on the keyboard to go to the editor.

To make the Exec file, the M(ake command is used from the main Command level of Pascal. Enter the "E" to request the editor, and then enter "%%" to terminate your Exec. This is further explained in the "Addendum to the Apple Pascal Operating System Reference Manual" provided with the version 1.1 Language System.

The last step in setting up your automatic letter diskette is to provide a skeleton of a business letter in the Pascal work file (SYSTEM.WRK.TEXT). A sample form would look like the following:

1111 Peach Street Bananaville, Virginia 22222 August 20, 1981

XYZ Corporation Apple Court Grape, Ma. 11111

Dear Sirs:

----- put your letter body here -----

Sincerely,

Herb Klonsner

In order to produce business letters, you need to have a printer to get a hard copy. If you have an Epson MX-80 printer, you can get a nice looking final copy of your letter by printing it out in an emphasized mode. This can be easily done by putting an "E" command at the beginning of your letter and using the PRINT program to produce the final letter. The PRINT program was described in the June 1981 "Washington Apple Pi" magazine (volume 3).

In summary, the following is needed to produce letters in the mode described above. This method is only recommended if you already have the

contd.

Pascal Language System since a cheaper word processor could be purchased to do the same job.

- Pascal Version 1.1 (needed for Exec files)
- 2. An upper/lower case board such as Smarterm
- 3. A printer to produce a hard copy
- 4. The PRINT program (if your printer is an Epson MX-80) to print the letter in whatever format is desired (emphasized, etc)

Happy writing!

Œ

# SOFT CTRL SYSTEMS + ROMPLUS a review by Bob Schmidt

This article describes an Applesoft utility add-on which I have found to be most useful for disk and program utilities. I am really talking about two systems which reside in one slot and can perform up to six functions. These are the Mountain Computer ROM Plus board and the Soft CTRL Systems chips. Right now, I can (1) boot 3.2 DOS from 3.3 without the Basics disk; (2) catalog the disk by full screen "pages" with utility routines (load, lock, unlock, run, delete, change drive, and display track/sector map); (3) search for or change a variable or Applesoft command while editing a program; or (4) call up the Program Line Editor (PLE), including user defined escape functions, while editing a program.

Granted, these are all available in one form or another in the club utility disks, but the agony of saving a developing program in order to enter PLE or a variable search routine before re-entering my program has driven me to utilize the Soft CTRL chips. These routines are contained in their own ROMs and can be called up anytime. All I have to type is PR#5 (my ROM Plus board is in slot 5); shift-CTRL-N (this turns on the control ROM on the ROM PLUS board; and 2A (this selects the "A" routine in the second of six possible ROMS).

Club disk programs are definitely cheaper, but if you do much programming or many disk searches, you might consider the utility of this combo. Give me a call (736-4698) if you want to talk about them.

# FLAG by Craig Feinstein

5 REM USE THE MX-80 PRINTER BY EPSON WITH THE GRAFTRAX 80 GRAPHICS AND YOU'LL GET THE OLD AMERICAN FLAG BY CRAIG FEINSTEIN AGE 11

10 PR# 1

3

15 PRINT CHR\$ (27)"G"

17 PRINT CHR\$ (14)"OUR COUNTRY"

S OLD FLAG"

20 PRINT CHR\$ (27) CHR\$ (62)

30 PRINT "JCC33#K/////5"

40 PRINT "J H!W5JSSSSSS5"

50 PRINT "J,,,,,,,,,,5"

60 PRINT "JSSSSSSSSSSSS"

70 PRINT "J,,,,,,,,,%"

80 FOR I = 1 TO 7

90 PRINT "J"

100 NEXT I

120 PRINT CHR\$ (27) CHR\$ (61): PR# 0: END

**JRUN** 

# OUR COUNTRY'S OLD



FLAG

đ

# LETTERS TO THE EDITOR

Dear Editor.

The point was made in the President's Corner in the September 1981 WAP Newsletter that we should be responsive to the needs of our more experienced members. I wholeheartedly support this. A few months ago at a Board meeting I raised the issue of the needs of the new members. The response was marvelous. First, I was given a job in the club and second, in NEWSIG, I witnessed some of the best instruction and sharing of information that I have ever seen, in universities or elsewhere. But what can those of us at beginning and intermediate levels do for those who are more advanced? In general, they should give us some suggestions and then we must act on them.

At this time I have one suggestion to follow up on a need expressed at the August WAP meeting. There is a great deal of information available on disks and on paper regarding APPLE and related subjects, but that information needs better organization and indexing. Reviews of the excellent caliber as that on word processors by Walt Francis in the September 81 Newsletter are very helpful, and we should encourage the writing of more of them. But the number and range of interests of our members are so large that reviews will never cover everything. And besides, review writers need indexes and other support. The WAP Newsletter is not indexed. As the issues pile up, it will get harder and harder to find things.

Come on, all you out there in WAPland. If you ever used a card catalog in grade school or have heard of KWIC, KWOC, or inverted file or are into artificial intelligence, you can help. Perhaps talents and needs can be shared among the SIGs, especially the NEWSIG. If you feel a need for better organization and indexing of programs, articles and other information on APPLE, please contact Boris Levine who will start the process of coordinating volunteers.

D. Jesse Wagstaff

Dear Editor,

I recently had an annoying repair experience, which I am writing about to illustrate a problem and propose a solution.

My problem started when my disk drives could not boot Pascal. I took them to my neighborhood store, where I was told that they specialize in disk drives, and that the problem could almost certainly be solved for \$25 shop time plus parts. When I picked up my disk drives, the bill was for \$50 and they told me that they could not make one particular adjustment because my early-mode analog cards needed replac-

ing, which they could do for \$130 more. I took the drives home and found they were worse than ever. I then called Computers Plus in Virginia, and learned that it was Apple policy to update the analog card for free (if necessary), and that they could do the work for their minimum shop fee of \$25. A little later, they called me to say that the drives had been adjusted all wrong, and they would have to charge an additional \$40 for more shop time to get it straightened out. I told them to go ahead, and when I picked the drives up, they had replaced only one of the analog cards and decided to reduce the bill to the original \$25 estimate. The drives have worked fine every since.

My point is not just that one shop is much better than another, but that APPLE users can be quite vulnerable to incompetent (or unscrupulous) repairpersons. Very little information can be gained from one person's experience, but by pooling our information we can not only protect our membership but also help good repair shops to establish and maintain their reputations. It is my suggestion that a committee be formed to do a statistical analysis of our repair experiences, similar to what Checkbook and Consumer Reports do now. Since our membership contains a large fraction of the APPLE users in the D.C. area, we should come very close to a complete sampling, and our results will by definition be very accurate.

Such a statistial analysis would require some care, of course, since a variety of effects would tend to distort the results, e. g.

- 1. Dissatisfied customers will be much more likely to contact the committee than satisfied customers.
- 2. Customers' impressions of what happened may not be completely accurate.
- 3. Certain kinds of repairs are much harder to fix than others.
- 4. In cases where the work was done in two different shops, there may be questions as to who is responsible for what.
- 5. Even computer repairpersons have off-days.
- 6. In digitizing the information for analysis, proper care must be taken to avoid over-simplification.
- I think all of these problems can be dealt with, and the solution to most of them is, in fact, to have a lot of data and try to get everyone to report.

A simpler and perhaps less time-consuming variation of this idea is to set up a

contd.

mediation committee, which could talk to any repair shops on behalf of any dissatisfied customers (as does the AAA for cars). In the event the committee is unable to find a satisfactory solution and believes the shop is at fault, a letter describing the situation could appear in the next edition of the WAP newsletter.

Demetrios Matsakis

DOS 3.3.1 IS COMING!

by David Morganstein

It would seem about time that a new version of DOS 3.3 should appear, wouldn't you say? Well, I've seen a disk with a HELLO program that suggests it is already here. This new version contains only utility programs. I do not know what corrections and improvements are in it, but I can describe the utilities.

These include a form of the well-known Double DOS which allows the user to switch back and forth between 13 and 16 sectored formats without rebooting. It contains a FID program for DOS 3.2 like the one written by our own Sandy Greenfarb, and found on Volume 32 of the Library. It also contains a NIFFUM program like the

one Sandy wrote. Of course, there is the traditional update program so that you can revise the DOS on 3.3 disks to 3.3.1.

Another interesting program is WOZBOOT13 which apparently lets P5A PROM owners (used for booting 16 sector disks) boot 13 sector disks directly, much like commercial programs are doing. For those librarians out there making multiple copies of 16 sector disks, there is a quick copy for use with 2-disk controllers. This routine keeps both disks whirling continually and can make a copy of 3.3 disks in about thirty seconds. However, I gues we will have to wait for official word from Apple Inc. to learn more about the changes to the DOS which necessitated the release.

# CP/M INTEREST GROUP

For any of you with a Z-80 Softcard for the APPLE, your attention is called to the announcement under SIGNEWS regarding the formation of a new CP/M interest group.

PRICE BREAKTHROUGH 16K RAM BOARDS FOR APPLE JUST \$129.95



HAVE YOU BEEN WAITING FOR THE COST OF EXPANSION BOARDS TO COME DOWN? YOUR WAIT IS OVER, UP UNTIL NOW RAM EXPANSION HAS COST AS MUCH AS \$195.00. NOW OMEGA MICROWARE IS PROUD TO ANNOUNCE THE ARRIVAL OF A TRULY AFFORDABLE EXPANSION CARD.

NOW YOU CAN RUN PASCAL, FORTRAN, 56K CPM WITH A Z80 SOFTCARD, INTEGER BASIC, APPLESOFT AND OTHER LANGUAGES ON YOUR APPLE. NOW YOU CAN INCREASE USUABLE MEMORY FOR VISICALC. NOW YOU DON'T HAVE TO PAY A FORTUNE TO HAVE ALL THIS.

AT \$129.95, OMEGAS RAMEX 16 IS THE LOWEST PRICED CARD AVAILABLE TODAY.

WHAT DO YOU GIVE UP WHEN YOU PURCHASE THIS FIRST REALLY AFFORDABLE RAM EXPANSION CARD? WELL, YOU GIVE UP HAVING TO REMOVE ONE RAM CHIP FROM THE MOTHER BOARD OF YOUR APPLE. YOU GIVE UP HAVING TO STRAP A CABLE FROM THE CARD TO YOUR MOTHER BOARD. THAT'S IT. WHAT YOU GET IS A SIMPLE, RELIABLE, BOARD THAT JUST PLUGS IN. MEMORY REFRESH IS ACCOMPLISHED ON THE BOARD ITSE!

THE RAMEX 16 IS GUARANTEED NOT JUST FOR 90 DAYS. NOT EVEN 6 MONTHS.OUR WARRANTY IS FOR ONE FULL YEAR FROM DATE OF PURCHASE. WE WILL REPAIR OR REPLACE ANY BOARD THAT IS DEFECTIVE THROUGH MANUFACTURE FOR A PERIOD OF ONE YEAR AFTER PURCHASE PROVIDED THIS DAMAGE IS NOT USER INFLICTED.

ORDER YOUR RAMEX 16 NOW BY CALLING TOLL FREE 1-800-835-2246. KANSAS RESIDENTS CALL 1-800-362-2421. MASTERCARD OR VISA ACCEPTED OR SEND \$129.95. ILLINOIS-RESIDENTS ADD \$7.80 SALES TAX.

ANOTHER QUALITY PRODUCT FROM OMEGA MICROWARE, INC.
FORMERLY OMEGA SOFTWARE PRODUCTS, INC.
222 SO. RIVERSIDE PLAZA CHICAGO, IL 60606
PHONE 312-648-1944

#### COMEGA MICROWARE, INC.

APPLE AND APPLESOFT ARE REGISTERED TRADEMARKS OF APPLE COMPUTER, INC. PASCAL IS A REGISTERED TRADEMARK OF THE REGENTS OF THE INIV. OF CA. SAN PIEGO. VISICALC IS A REGISTERED TRADEMARK OF PERSONAL SOFTWARE. CPM IS A REGISTERED TRADEMARK OF DIGITAL RESEARCH INC. 280 IS A REGISTERED TRADMARK OF ZILOG, INC. SOFTCARD IS A REGISTERED TRADMARK OF MICROSOFT.

# There's only one place to buy apples.

# AT FREDERICK COMPUTER PRODUCTS !!!

As an Authorized Apple Dealer we offer a full selection of both Apple Hardware and Software at low, low prices.

Also, as an Authorized Service Center we provide fast and efficient service on all Apple products.



# FREDERICK COMPUTER PRODUCTS, INC.

Microcomputer Systems And Peripherals 5726 INDUSTRY LANE-FREDERICK, MD.- (301)694-8884



# Introducing Memory Management

# WHAT IT DOES

MMS II is an exciting new software program that can give you an additional 10,700 Bytes of memory to program with. Imagine. That's an increase of almost 30% to what you now have!! How can you use the extra memory?

- ☐ run or write larger programs ☐ create larger files and arrays
- □ store more information
   □ process more data internally to reduce disk access time
- increase the speed of your programs by reducing Apple's housekeeping functions.


# **HOW IT DOES IT**

MMS II removes the Apple Disk Operating System (DOS) from your Apple's memory and places it on a 16K RAM Expansion board in slot 0. Once DOS is removed, the memory it took up is now available for your use. DOS is still active but it no longer takes up precious memory. You have regained the full capabilities of your 48K Apple.

#### **16K EXPANSION BOARDS**

The following 16K Expansion boards are compatible with MMS II.

- ☐ Apple Language Card
  ☐ Microsoft RAMCard
- □ Prometheus MEM-1□ Computer Stop CS16K



□ Andromeda 16K RAM Board□ and all others

# DUAL LANGUAGE CAPABILITY

Apple owners who need both Applesoft and Integer BASICs and, simultaneously, wish to have MMS II active must have another 16K RAM or ROM card in their computer. MMS II will recognize this second card in whatever slot you select.

#### **ENHANCED VERSION**

The original MMS was very well received by many Apple owners. But a few people wrote to us and asked for some modifications. We have **incorporated** these suggestions into **MMS II.** 

☐ MMS II is copyable and is not protected. It can now become the boot 'Hello' program on your work disk.

- Once **MMS II** is initialized it will **automatically** run whatever program you direct it to.
- MMS II allows you to specify the slot that contains the second ROM/RAM card.
- All DOS commands are enabled in MMS II and are available for your use.
- MMS II is compatible with programs that use page 3 of memory (i.e. programs that use the ampersand, &, vector.)

# WHAT IS REQUIRED

- ☐ 48K Apple II or Apple II Plus
- ☐ 1 or more disk drives☐ 1 16K RAM Expansion board
- ☐ MMS II by CDS

# **UPGRADE POLICY**

Current owners of MMS can upgrade their system to MMS II by returning their original MMS diskette and \$20.00. MMS II will be returned immediately.

#### HOW TO ORDER

MMS II is available through your local computer store, or you can order direct by calling COMPUTER DATA SERVICES at (603) 673-7375. VISA, MasterCard, and COD accepted.

MMS II \$49.95 (2.00 shipping) Andromeda 16K RAM BOARD \$195.00 (3.00 shipping)





Dealer Inquiries Invited

# The Executives' Tools For Decision Making

# A SEMINAR for Apple Users

by

# COMBINED MANAGEMENT SYSTEMS, INC.

The effective use (with "hands on" work) of the latest developments in VisiCalc, VisiTrend, VisiDex, and VisiPlot

October 21-22, 1981

8:00 - 4:30

Columbia, Md.

\$250.00 - 2 days

\$150.00 - 1 day

Faculty:

Philip F. Paul

Sandra Hapenney

For further information mail to:

CMS

Box 1076, American City Bldg.

Columbia, Md. 21044

Telephone: (301)-596-0874

Name

Address

#### INSIDE APPLE PI MAIL ORDER FORM

"Inside Apple Pi" will be ready for distribution within a short time. It is a bound compendium of articles from the Washington Apple Pi Newsletters of 1979 and 1980. We do not plan to print any more of the original 1979 and 1980 newsletters, so this will be the only form in which they will be available for purchase. Placing your order now will assure you of getting this volume as soon as they come from the press. Copies will also be available for purchase at our regular monthly meeting (at a slightly lower price than that quoted below because no postage necessary.)

Make your check payable to "Washington Apple Pi". Foreign orders must be in U.S. dollars and payable on a U.S. bank.

( ) \$ 7.50 Foreig ( ) \$10.50 Foreig	n surface mail n air
NAME	
ADDRESS	
CITY, STATE, ZIP	
Send order to:	Washington Apple Pi Attn. Inside Apple Pi P.O. Box 34511 Bethesda, MD 20817

( ) \$ 7 EO II S Canada and Marrian

Amount Enclosed \$ -----

œ & & & **ග්** ග් Ť Ŕ Ŕ đ ₫ Ť Á œ Ť Ť œ Ť Ť œ Ť Ť Ť ð œ œ ල් ලේ Ŕ Ħ Ť Ť œ Ť Ŕ 傲 œ œ œ ල් ල් Ť ð œ œ Ť Ť œ œ Ť œ Ŕ œ œ Ť Ť Ŕ ග් ගේ Ť Ť **ಹೆ** ಹೆ ď Ť œ Ť Ŕ Ť ල් ල් **ಹೆ** ಹೆ Æ Ť Ť Ŕ Ŕ රේ රේ ග් ග් ග් æ œ ð ď œ œ æ œ æ Ť Ŕ œ ð Ŕ Ť đ đ đ œ & & & œ œ

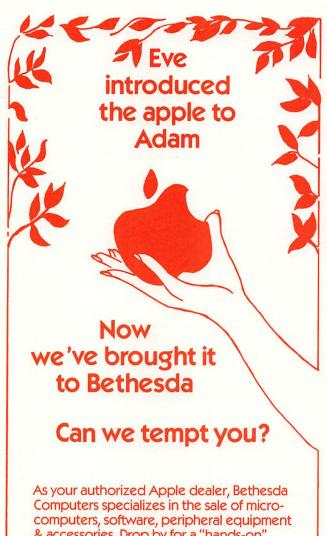
# WASHINGTON APPLE PI MAIL ORDER FORM

Washington Apple Pi has a program library, and disks are available for purchase by anyone. The price to members is \$5.00 per disk and \$8.00 to non-members. These disks are chock full of exceptional programs - the utilities are especially useful. The games are some of the best - not just simple and uninteresting ones. You may pick them up at any meeting or have them mailed for \$2.00 per disk additional. (If you order five or more the additional charge will be \$10.00 total.) They will come in a protective foam diskette mailer.

```
PROGRAM DISKETTES
                             $5.00 picked up at meeting
$7.00 mailed to you (for the first five, remainder at $5.00)
     Members:
     Non-members:
                            $8.00 per disk picked up at meeting $10.00 mailed to you (for the first five, remainder at $8.00)
                                                                                      36 Games XII
37 Utilities 3
38 Games XIII
39 IAC VII
40 IAC VIII
       Volume
                          Utilities I
                                                                        Volume
       Volume
                          Utilities II
                                                                        Volume
       Volume
                          Games I
                                                                        Volume
                          Games II
Games III
       Volume
                                                                        Volume
       Volume
                                                                        Volume
                         Games IV
       Volume
       Volume
                                                                        Volume 100 DOS 3.3 Utilities A Volume 101 DOS 3.3 Utilities B Volume 102 DOS 3.3 Games A
                          Utilities III
       Volume
       Volume
                          Educational I
       Volume 10
                          Math/Science
       Volume 11
                          Graphics I
       Volume 12
Volume 13
                          Games VI
                          Games
                                                                      *Volume 180 Dungeon Designer (
*Volume 181 Beginner's Cave (
*Volume 182 Lair of Minotaur (
*Volume 183 Cave of the Mind (
*Volume 184 Zyphur Riverventure (
*Volume 185 Castle of Doom (
*Volume 186 Death Star (
*Volume 187 Devil's Tomb (
*Volume 188 Caves of Treas. Isl. (
*Volume 189 Euricse
                          IAC Utilities IV
       Volume 14
       Volume 15
                          Games VII
                          Utilities V
       Volume 16
                          Graphics II
       Volume 17
       Volume 18
                          Educational II
      Volume 10
Volume 19
Volume 20
Volume 21
Volume 23
Volume 24
Volume 25
Volume 26
                          Communications
                          Music
                         Apple Orchard
Utilities VI
Games VIII
Games IX
                                                                      *Volume 189 Furioso
                                                                      *Volume 190 The Magic Kingdom (
*Volume 191 The Tomb of Molinar (
*Volume 192 Lost Island of Apple(
                          Utilities VII
                          Stocks/Investments
                                                                      Pascal:
Volume 300 ATTACH BIOS
Volume 301 PIG1:
Volume 302 PIG2:
       Volume 27
Volume 28
Volume 29
                          Math
                         Planetfinder
Utilities VIII
       Volume 30
Volume 31
Volume 32
Volume 33
Volume 34
                          Games X
                                                                      Volume 302 PIG3:
Volume 304 PIG4:
Volume 305 PIG5:
Volume 306 PIG6:
*Vol. 181 required with these disks.
                          Plot Utilities
Games XI
                          Accounting
Solar Tutor
       Volume
       Volume 35
                          Garden Management
                                                                               TOTAL ORDER = $
Check here if you want these shipped---
NOTE: PLEASE ALLOW 6 - 8 WEEKS FOR MAILING.
NAME
ADDRESS
CITY, STATE, ZIP ----
TELEPHONE
Membership No. (1st three digits after WAP on mailing label) -----
Make checks payable to "Washington Apple Pi"
```

Washington Apple Pi- ATTN: Librarian PO Box 34511 Bethesda, MD 20817

Send order to:



computers, software, peripheral equipment & accessories. Drop by for a "hands-on" demonstration and professional analysis of your computer needs.





**Bethesda Computers** 8020 Norfolk Avenue Bethesda, Maryland 20014 (301) 657-1992

Washington Apple Pi P.O. Box 34511 Bethesda, MD 20817 BULK RATE
U. S. POSTAGE
PAID
PERMIT #101
Glen Echo, MP
20812